

# **LCFF Budget Overview for Parents**

Local Educational Agency (LEA) Name: NextGeneration STEAM Academy

CDS Code: 39 77388 0131789

School Year: 2022-23 LEA contact information:

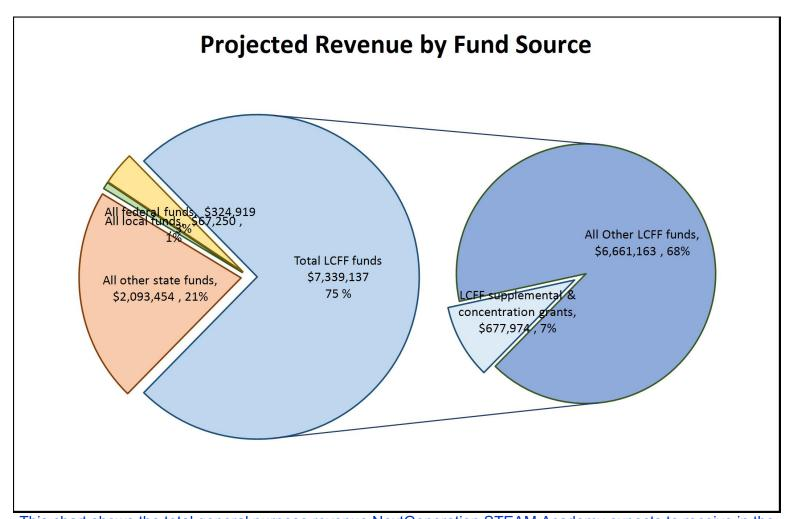
Brenda L Scholl Executive Director

bscholl@riacademies.net

209--229--4736

School districts receive funding from different sources: state funds under the Local Control Funding Formula (LCFF), other state funds, local funds, and federal funds. LCFF funds include a base level of funding for all LEAs and extra funding - called "supplemental and concentration" grants - to LEAs based on the enrollment of high needs students (foster youth, English learners, and low-income students).

**Budget Overview for the 2022-23 School Year** 

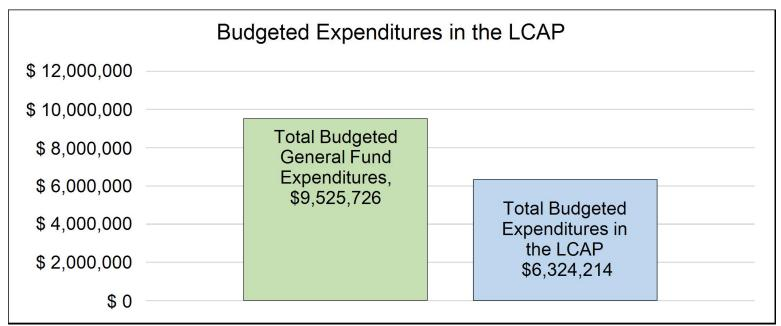


This chart shows the total general purpose revenue NextGeneration STEAM Academy expects to receive in the coming year from all sources.

The text description for the above chart is as follows: The total revenue projected for NextGeneration STEAM Academy is \$9,824,760, of which \$7,339,137 is Local Control Funding Formula (LCFF), \$2,093,454 is other state funds, \$67,250 is local funds, and \$324,919 is federal funds. Of the \$7,339,137 in LCFF Funds, \$677,974 is generated based on the enrollment of high needs students (foster youth, English learner, and low-income students).

## **LCFF Budget Overview for Parents**

The LCFF gives school districts more flexibility in deciding how to use state funds. In exchange, school districts must work with parents, educators, students, and the community to develop a Local Control and Accountability Plan (LCAP) that shows how they will use these funds to serve students.



This chart provides a quick summary of how much NextGeneration STEAM Academy plans to spend for 2022-23. It shows how much of the total is tied to planned actions and services in the LCAP.

The text description of the above chart is as follows: NextGeneration STEAM Academy plans to spend \$9,525,726 for the 2022-23 school year. Of that amount, \$6,324,214 is tied to actions/services in the LCAP and \$3,201,512 is not included in the LCAP. The budgeted expenditures that are not included in the LCAP will be used for the following:

General Fund Budgeted Expenditures that are not included in the LCAP include:

Salary & Benefits: Non-Classroom Bases employees

- Special Education
- Consultants
- Stipends

#### Substitute Costs

- permanent Subs for Teachers
- Campus Monitors
- Instructional Aides

Facility Costs & Repairs

Banking costs & fees

Leases of equipment

· printing and reproduction

Postage and delivery

Professional Dues & Memberships

Security

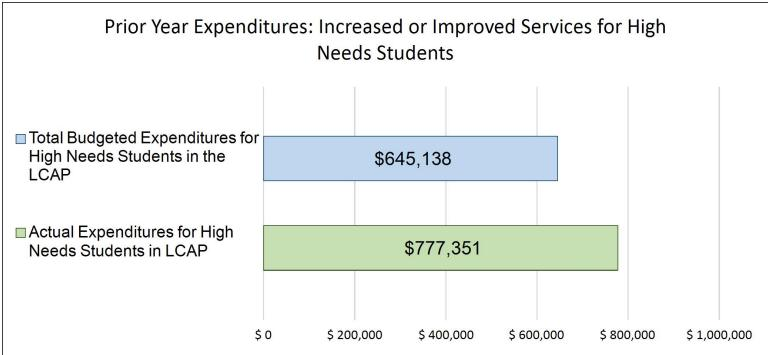
School wide events

# Increased or Improved Services for High Needs Students in the LCAP for the 2022-23 School Year

In 2022-23, NextGeneration STEAM Academy is projecting it will receive \$677,974 based on the enrollment of foster youth, English learner, and low-income students. NextGeneration STEAM Academy must describe how it intends to increase or improve services for high needs students in the LCAP. NextGeneration STEAM Academy plans to spend \$954,078 towards meeting this requirement, as described in the LCAP.

## **LCFF Budget Overview for Parents**

# Update on Increased or Improved Services for High Needs Students in 2021-22



This chart compares what NextGeneration STEAM Academy budgeted last year in the LCAP for actions and services that contribute to increasing or improving services for high needs students with what NextGeneration STEAM Academy estimates it has spent on actions and services that contribute to increasing or improving services for high needs students in the current year.

The text description of the above chart is as follows: In 2021-22, NextGeneration STEAM Academy's LCAP budgeted \$645,138 for planned actions to increase or improve services for high needs students. NextGeneration STEAM Academy actually spent \$777,351 for actions to increase or improve services for high needs students in 2021-22.



# Supplement to the Annual Update to the 2021–22 Local Control and Accountability Plan

Local Educational Agency (LEA) Name	Contact Name and Title	Email and Phone
NextGeneration STEAM Academy	Brenda L. Scholl	bscholl@riacademies.net
	Executive Director	209.229.4700

California's 2021–22 Budget Act, the federal American Rescue Plan Act of 2021, and other state and federal relief acts have provided local educational agencies (LEAs) with a significant increase in funding to support students, teachers, staff, and their communities in recovering from the COVID-19 pandemic and to address the impacts of distance learning on students. The following is a one-time mid-year report to the local governing board or body and educational partners related to engagement on, and implementation of, these Acts.

A description of how and when the LEA engaged, or plans to engage, its educational partners on the use of funds provided through the Budget Act of 2021 that were not included in the 2020–21 Local Control and Accountability Plan (LCAP).

Funding provided through the Budget Act of 2021 that was not included in the LCAP was the Expanded Learning Opportunities Grant and Educator Effectiveness money. This funding was included in separate plans which collected and used input from education partners described below:

The Administrative staff began with brainstorming different ideas of how we could address learning loss throughout the summer of 2021 and into the 2021-22 school year. We knew that we needed to determine some additional services for students who potentially could have lags in learning, and social-emotional needs to address as we return to school in a more typical delivery method.

Teachers were included in discussions of what needs they could foresee of students next school year. They were surveyed about whether or not they would like to participate in the summer extended learning program being developed; and those that were, were included in

discussions about how to craft the program, what instructional materials to use and how to determine which students should be invited to participate.

Parents were surveyed to provide input on how which programs/services they think would be beneficial in addressing learning loss and social-emotional needs. Parents participated in Coffee-Chat sessions where they expressed concerns about their children and needs that they felt the school could help address. Parents provided input at board meetings, and through advisory committees, again expressing needs that they felt should be considered and address as we return to on-campus learning. These results were used in prioritizing the use of funds and crafting of services to put in place for the 2021 summer session, and 2021-22 school year.

A description of how the LEA used, or plans to use, the additional concentration grant add-on funding it received to increase the number of staff who provide direct services to students on school campuses with an enrollment of students who are low-income, English learners, and/or foster youth that is greater than 55 percent.

NextGeneration STEAM Academy did not receive additional concentration grant add-on funding since we do not have an unduplicated count greater that 55%.

A description of how and when the LEA engaged its educational partners on the use of one-time federal funds received that are intended to support recovery from the COVID-19 pandemic and the impacts of distance learning on pupils.

Funding provided through the Budget Act of 2021 that was not included in the LCAP was ESSER III money. This funding was included in a separate plan which included input from education partners described below.

Community and Staff were able to provide input in the development of the ESSER III plan through open forum virtual meetings held through out the first half of the school year (August - November 2021) planning for various plans, situations and needs of our school community.

The LCAP Advisory Group met in the Spring of 2021 to review use of funds included in the LCAP. On October 21, 2021, the Advisory Group met to review the plan for additional Budget Act 2021, ESSER III, funds to provide final input and suggestions for the use of these monies to meet the needs of the students and staff of River Islands Technology Academy.

The ESSER III Expenditure Plan; not included in the LCAP, was presented and approved by the River Islands Academies Governing Board on October 26, 2021

Educator Effectiveness Block Grant Plan 2021; approved by the River Islands Academies Governing Board on December 14, 2021

A description of how the LEA is implementing the federal American Rescue Plan Act and federal Elementary and Secondary School Emergency Relief expenditure plan, and the successes and challenges experienced during implementation.

NextGeneration STEAM Academy is working towards implementing the actions/services described in the ESSER III Plan. The funds were planned to support services to address both Continuous and Safe In-person Learning and to address the Impact of Lost Instructional Time. Services in both areas were originally planned to be implemented over the next two school years. Due to issues with lack of staff to run programs, and also because of the need to continue to limit large groups of students from mixing, there are services that may need to be extended into a third year as funding allows since they were either not fully implemented or started at all this school year. Those specific services that have had some delay in implementation are: additional Instructional Aides, Intervention Teacher, and Social Emotional Group Staff. Some success has been seen in the implementation of some Instructional Aides; with the hiring of In-House Substitutes and the start of the digital character program.

The Summer Bridge program is in the planning stages, with the goal of it being implemented this coming June.

The Intervention Teacher and Instructional Coach are services that we plan to implement in the 2022-23 school year, being funded with ESSER III money, if staff for these positions is found.

A description of how the LEA is using its fiscal resources received for the 2021–22 school year in a manner that is consistent with the applicable plans and is aligned with the LEA's 2021–22 LCAP and Annual Update.

NextGeneration STEAM Academy is using all fiscal resources in both the LCAP and the applicable plans to provide comprehensive services to students to meet their academic and social-emotional needs. All efforts are being made to implement the actions, services and ideas within the plans. The items that we have not been able to implement fully, or begin at this point, are related to staffing and social distancing issues.

The goal of coordinating funds through the various plans is to provide or continue: additional staffing to lower student/teacher ratios; have staff on-hand to address teacher absences due to COVID; increase student participation in supplemental/intervention programs; newly added programs/staff in future years; and to offer extended learning opportunities into the month of June.

Links to the aligned plans:

https://www.riacademies.net/Downloads/2020 Learning Continuity and Attendance Plan NextGeneration STEAM Academy 202009253.p

https://drive.google.com/file/d/12pcnbtaJPqJ0N80JoOp2L7kbXmWab4sn/view?usp=sharing: Expanded Learning Plan

https://drive.google.com/file/d/14QprOw2oNOpHwMNox1q408WXf\_iXcv7C/view?usp=sharing: Educator Effectiveness Block Grant

https://drive.google.com/file/d/1KTrW4NCKENUmG4X3iE4zZcesr4YJ4Z9m/view?usp=sharing: ESSER III Plan

# Instructions for the Supplement to the Annual Update for the 2021–22 Local Control and Accountability Plan Year

For additional questions or technical assistance related to the completion of the Supplement to the Annual Update to the 2021–22 Local Control and Accountability Plan (LCAP), please contact the local county office of education (COE), or the California Department of Education's (CDE's) Local Agency Systems Support Office, by phone at 916-319-0809 or by email at <a href="Lcff@cde.ca.gov">Lcff@cde.ca.gov</a>.

## Introduction

California's 2021–22 Budget Act, the federal American Rescue Plan Act of 2021, and other state and federal relief acts have provided local educational agencies (LEAs) with a significant increase in funding to support students, teachers, staff, and their communities in recovering from the COVID-19 pandemic and to address the impacts of distance learning on students. Section 124(e) of Assembly Bill 130 requires LEAs to present an update on the Annual Update to the 2021–22 LCAP and Budget Overview for Parents on or before February 28, 2022, at a regularly scheduled meeting of the governing board or body of the LEA. At this meeting, the LEA must include all of the following:

- The Supplement to the Annual Update for the 2021–22 LCAP (2021–22 Supplement);
- All available mid-year outcome data related to metrics identified in the 2021–22 LCAP; and
- Mid-year expenditure and implementation data on all actions identified in the 2021–22 LCAP.

When reporting available mid-year outcome, expenditure, and implementation data, LEAs have flexibility to provide this information as best suits the local context, provided that it is succinct and contains a level of detail that is meaningful and accessible for the LEA's educational partners.

The 2021–22 Supplement is considered part of the 2022–23 LCAP for the purposes of adoption, review, and approval, and must be included with the LCAP as follows:

- The 2022–23 Budget Overview for Parents
- The 2021–22 Supplement
- The 2022–23 LCAP

- The Action Tables for the 2022–23 LCAP
- The Instructions for the LCAP Template

As such, the 2021–22 Supplement will be submitted for review and approval as part of the LEA's 2022–23 LCAP.

## Instructions

Respond to the following prompts, as required. In responding to these prompts, LEAs must, to the greatest extent practicable, provide succinct responses that contain a level of detail that will be meaningful and accessible for the LEA's educational partners and the broader public and must, to the greatest extent practicable, use language that is understandable and accessible to parents.

In responding to these prompts, the LEA has flexibility to reference information provided in other planning documents. An LEA that chooses to reference information provided in other planning documents must identify the plan(s) being referenced, where the plan(s) are located (such as a link to a web page), and where in the plan the information being referenced may be found.

**Prompt 1:** "A description of how and when the LEA engaged, or plans to engage, its educational partners on the use of funds provided through the Budget Act of 2021 that were not included in the 2020–21 Local Control and Accountability Plan (LCAP)."

In general, LEAs have flexibility in deciding what funds are included in the LCAP and to what extent those funds are included. If the LEA received funding through the Budget Act of 2021 that it would have typically included within its LCAP, identify the funds provided in the Budget Act of 2021 that were not included in the LCAP and provide a description of how the LEA has engaged its educational partners on the use of funds. If an LEA included the applicable funds in its adopted 2021–22 LCAP, provide this explanation.

**Prompt 2:** "A description of how LEA used, or plans to use, the concentration grant add-on funding it received to increase the number of staff who provide direct services to students on school campuses with an enrollment of students who are low-income, English learners, and/or foster youth that is greater than 55 percent."

If LEA does not receive a concentration grant or the concentration grant add-on, provide this explanation.

Describe how the LEA is using, or plans to use, the concentration grant add-on funds received consistent with California *Education Code* Section 42238.02, as amended, to increase the number of certificated staff, classified staff, or both, including custodial staff, who provide direct services to students on school campuses with greater than 55 percent unduplicated pupil enrollment, as compared to schools with an enrollment of unduplicated students that is equal to or less than 55 percent.

In the event that the additional concentration grant add-on is not sufficient to increase the number of staff providing direct services to students at a school with an enrollment of unduplicated students that is greater than 55 percent, describe how the LEA is using the funds to retain staff providing direct services to students at a school with an enrollment of unduplicated students that is greater than 55 percent.

**Prompt 3:** "A description of how and when the LEA engaged its educational partners on the use of one-time federal funds received that are intended to support recovery from the COVID-19 pandemic and the impacts of distance learning on pupils."

If the LEA did not receive one-time federal funding to support recovery from the COVID-19 pandemic and the impacts of distance learning on students, provide this explanation.

Describe how and when the LEA engaged its educational partners on the use of one-time federal funds it received that are intended to support recovery from the COVID-19 pandemic and the impacts of distance learning on students. See the COVID-19 Relief Funding Summary Sheet web page (<a href="https://www.cde.ca.gov/fg/cr/relieffunds.asp">https://www.cde.ca.gov/fg/cr/relieffunds.asp</a>) for a listing of COVID-19 relief funding and the Federal Stimulus Funding web page (<a href="https://www.cde.ca.gov/fg/cr/">https://www.cde.ca.gov/fg/cr/</a>) for additional information on these funds. The LEA is not required to describe engagement that has taken place related to state funds.

**Prompt 4:** "A description of how the LEA is implementing the federal American Rescue Plan Act and federal Elementary and Secondary School Emergency Relief expenditure plan, and the successes and challenges experienced during implementation."

If an LEA does not receive ESSER III funding, provide this explanation.

Describe the LEA's implementation of its efforts to maintain the health and safety of students, educators, and other staff and ensure the continuity of services, as required by the federal American Rescue Plan Act of 2021, and its implementation of the federal Elementary and Secondary School Emergency Relief (ESSER) expenditure plan to date, including successes and challenges.

**Prompt 5:** "A description of how the LEA is using its fiscal resources received for the 2021–22 school year in a manner that is consistent with the applicable plans and is aligned with the LEA's 2021–22 LCAP and Annual Update."

Summarize how the LEA is using its fiscal resources received for the 2021–22 school year to implement the requirements of applicable plans in a manner that is aligned with the LEA's 2021–22 LCAP. For purposes of responding to this prompt, "applicable plans" include the Safe Return to In-Person Instruction and Continuity of Services Plan and the ESSER III Expenditure Plan.

California Department of Education November 2021



# **Local Control Accountability Plan**

The instructions for completing the Local Control and Accountability Plan (LCAP) follow the template.

Local Educational Agency (LEA) Name	Contact Name and Title	Email and Phone
NextGeneration STEAM Academy	Brenda L Scholl Executive Director	bscholl@riacademies.net 2092294736

## **Plan Summary [2022-23]**

### **General Information**

A description of the LEA, its schools, and its students in grades transitional kindergarten-12, as applicable to the LEA.

STEAM Academy is a directly-funded charter school that serves students in grades TK--8 in the surrounding neighborhood of the Banta Elementary School District. STEAM academy began its first year in August of 2015. STEAM's goal is to develop students to become leaders in Science, Technology, Engineering, Arts, & Math. Students who enroll at STEAM are culturally diverse pupils who want access to an exemplary program that supports innovation, inquiry, and real -world simulations that have relevance to their lives. In 2020, STEAM Academy Charter was reauthorized by Banta USD and is one of four schools under the River Islands Academies Charter Mangement Organization.

Student Demographics Ethnicity:

0.2% American Indian or Alaskan Native

9.5% Filipino

8% African American

11.4% Caucasian 30.9% Hispanic 31.4% Asian

0.8% Pacific Islander

7.3% Two or More

**Unduplicated Student Groups:** 

17.3% English Learners

31.1% Low Socio-Economic

0.48% Foster Youth

51% Unduplicated Students

STEAM's instructional design focuses on bridging five discrete disciplines by integrating them into one cohesive teaching and learning paradigm, strictly adhering to district, local, state standards and expectations through the philosophy of STEAM integrated studies. The instructional design of STEAM focuses on rigorous, interdisciplinary blending of the core subjects using a hands--on, problem based, applied approach where real- world problems enhance learning and engage all students. It promotes critical thinkers, problem solvers, collaboration, and life skills. The assimilation of 21st Century Learning, Project Based Learning, and having a growth mindset strengthens students' aptitudes while emphasizing their ability to become self--motivated, competent, lifelong learners well prepared for the diverse world around them. STEAM meets all state standards requirements by implementing Common Core State Standards and Next Generation Science Standards.

**Grades Served:** 

STEAM:

2020-21: TK-8th

Number of Students:

2020-21: 637 2021-22: 818

## **Reflections: Successes**

A description of successes and/or progress based on a review of the California School Dashboard (Dashboard) and local data.

A big success for STEAM Academy program is our attendance rate. As we have returned to all in-person learning, we have had outstanding attendance through the 21-22 school year. Our attendance rate for the 2021-22 school year is 91.82%. We can contribute the high

attendance rate to the strong teacher, student, family relationships established and maintained by our staff. Relationships are a major focus of our school, and will continue to be in the future.

We have been able to maintain academic areas as verified by state assessment score. While other districts/schools saw significant declines in student performance on state assessments after the years of hybrid learning due to COVID, STEAM was able to produces overall performance levels in the area of ELA and math similar to pre-COVID rates, and did not see significant declines experienced by others throughout the state.

Our CAASPP results from spring 2021 showed that in ELA, 50% of students tested were at or above grade level; and in the area of Math, 42% of students tested were at or above grade level.

We are also proud about beginning to bring back extracurricular services to students as we have come out of Distance and Hybrid learning environments. We had students participate in sports teams, academic teams, and leadership activities. We also have begun to bring volunteers back on site, and while the participation of returning volunteers has been slow, we will continue to focus on encouraging parents and families to come and participate in school activities with the goal of returning to pre-COVID volunteer numbers.

## **Reflections: Identified Need**

A description of any areas that need significant improvement based on a review of Dashboard and local data, including any areas of low performance and significant performance gaps among student groups on Dashboard indicators, and any steps taken to address those areas.

There continues to be no current state calculated Dashboard data for STEAM for 2021-22 school year. The data used to identify areas of need was based on past areas identified and by using data from our Student Information System to calculate current status.

STEAM needs to improve in the following state indicators: chronic absenteeism and suspension rate. The last calculated Dashboard displays the following areas of need:

#### Chronic Absenteeism

The chronic absenteeism rate for 2021-22 is 8.8%. This is an increase from the last state calculated by the state on the dashboard. With the continual quarantining that occurred during the school year, this is explainable, but is an area that will still need focus next school year.

#### Suspension Rate

The suspension rate for 2021-22 is 2.08%. This is a decline of .12% from the last Dashboard calculated rate of 2.2% in 2019-20. We consider this an improvement given that the data point from 19-20 was from a shorten year, due to COVID, therefore doesn't have information for the last 3 months of the year. This will continue to be a focus and we know that one way to improve the suspension rate will be through on-going training and support to teachers to address student behaviors. We will continue to keep suspension rates as an area of focus for improvement while we continue with our discipline practices.

Character Education, Parental Involvement, and Parent School relationships all of which we feel strongly are a part of our success with improving student behaviors, therefore avoiding suspensions will be promoted in everything that we do. We practice progressive discipline, and work hard to change student behaviors, when needed, by keeping students here on campus. Our goal is not to suspend students, however, there are times when suspension is appropriate, and we have decided not to change our practices simply to have a positive effect on our dashboard data.

Our Counselor/Therapist services for students will continue to be provided giving students an additional person to talk with when needed, and for staff to refer to when we think that counseling services will help students with student behavior and assisting them with learning to make better choices. Our School-wide character program Mind Up continues to be implemented and refined in all grade levels, continuing with our goal to provide a common school language when talking with students about their behaviors and to give them additional tools to help evaluate their choices.

## **LCAP Highlights**

A brief overview of the LCAP, including any key features that should be emphasized.

Most of the actions and services that were in our 2021-22 LCAP will continue in the plan forward for 2022-23 based on feedback from parents, parent advisory groups and staff.

One A/S in Goal 1, A/S 1.6 Food Service: was removed since the expense was included in the other planned for District Oversight fees in A/S 1.4.

We are happy that many of our services have begun to return, and look forward to a full year of on-site implementation of our instructional program and extra services for remediation and extra curricular needs.

New Actions/Services that have been added to the LCAP this year are:

### Goal 1:

A/S 1.9 Compliance Program: an on-line program will be used to maintain the state training requirements for staff through out the school year.

A/S1.10- Travel & Conference- has been added to support and report out training and travel of CMO staff.

#### Goal 2:

no new actions, but A/S 2.9 and 2.15 were combined in one A/S moving forward for all school technology needs.

#### Goal 3:

A/S 3.18- Parent Trainings & Workshops- has been added to support parents in their understanding of instructional practices, and to better help them assist their children with school work at home.

We will reintroduce staff in the area of Intervention and have hired a teacher to serve solely in that capacity for the 22-23 school year, A/S:2.15. We have also hired a Music Teacher for STEAM Academy and will support the start up of the music program in A/S 3.15.

The goals, actions and services in this plan indicate our intentions for spending and programming to meet the needs of our students, staff and families.

## **Comprehensive Support and Improvement**

An LEA with a school or schools eligible for comprehensive support and improvement must respond to the following prompts.

#### Schools Identified

A list of the schools in the LEA that are eligible for comprehensive support and improvement.

N/A

## Support for Identified Schools

A description of how the LEA has or will support its eligible schools in developing comprehensive support and improvement plans.

N/A

## Monitoring and Evaluating Effectiveness

A description of how the LEA will monitor and evaluate the plan to support student and school improvement.

N/A

# **Engaging Educational Partners**

A summary of the process used to engage educational partners and how this engagement was considered before finalizing the LCAP.

During the 2021-22 school year, a continual review and update process was used where educational partners confirmed goals, discussed the actions that were needed to support the goals and asked if they had any specific suggestions of new new services that they would like to see. When meeting with the Parent Advisory Group (LCAP Committee) members were given the opportunity to report findings and discuss concerns, if any. Each committee member gave input on the progress from their own viewpoint as well as from the viewpoint of their children attending the school.

Educational Partner input and voice was solicited from parents/families continuously throughout the school year as we returned to all on-campus learning. Coffee and Chat sessions were held on 1.27.22, 2.17.22 and 4.21.22. These meetings are designed to be a place/time where parents from both schools come to provide input on various programs and services being offered, and provide suggestions for things to implement or areas to improve. Parents are able to ask for information on various topics, and those requests often drive the agenda for the following meeting, allowing school staff to collect and report out on areas of interest.

Parental input was also sought out through our annual LCAP parent survey, which had an outstanding number of responses. This survey was pushed out to families on April 8, 2022, asking parents about a variety of aspects about the school regarding instruction, program and staff. Parents also had the opportunity to give open feedback or give suggestions on services they would like to see the Academies implement at the end of the survey.

#### Staff:

Staff participated in the self reflection of Priority 2, Implementation of State Academic Standards, providing input by grade level. Weekly feedback and voice is given to the teachers during Wednesday professional development sessions where staff participates in the evaluation and implementation of school programs and services. Annually the staff provides year-end feedback that assists the administration in planning for the next year, and them informs of whether to continue, or adjust programs or practices for the next school year. The draft LCAP was posted on June xx, where they were given the opportunity to review the purposed plan, and offer ideas and suggestions on how to improve or change what was presented.

#### Students:

Students were surveyed in grades (T)K-8. Students in grade 3-8 were given the opportunity to complete the on-line survey independently, while students in grades (T)K-2 completed the survey as a class, led by their teacher who tabulated and reported the results as a class average. The student survey was pushed out May 4th and closed on May 9th. Results from the student survey were shared with School Site Council, the Governing Board, and staff.

Governing Board Consultation:

There were many plans that were written, reviewed and approved by the Governing Board during the 2021-22 school year as part of the LCAP processes.

Data from the LCAP surveys was shared with the Board at the June 16, 2022 board meeting.

The public hearing for the 21-24 LCAP was held on June 15, 2022. The draft LCAP was shared with the School Site Council on May 26, 2022 and the draft was also posted to the school website on June 8, 2022 for public review.

The final LCAP was presented and approved by the Governing Board on June 16,2022.

#### LCAP Committee:

The LCAP Committee met on xx to begin discussing the LCAP process for the year, reviewing the purposed goals, actions and services in the 21-24 plan.

A draft of the 21-24 LCAP was presented to the LCAP Committee on May 26, 2022 and discussed. This version is close to completion with only estimated expenditure still needing to be determined for some actions/services.

### A summary of the feedback provided by specific educational partners.

In general, stakeholders didn't express the need to change the LCAP goals, actions/services or the direction of the school. Through feedback parents expressed the need for a better understanding of ways that they can assist their students with work at home, especially math. We will work as an instructional staff next year to push out resources and tools across grade levels to address this need. We are continuing and expanding the summer session for certain students in June 2022. We will plan to hold additional parent information sessions periodically during the school year to provide information/support to parents in areas that are identified as interests and needs. STEAM parents have also express desire to see more similar offerings between the two current elementary schools. To address this, we have hired a Music teacher to begin the STEAM music program in 22-23. We have also hired an Intervention teacher to work with students who are below grade level in the area of ELA. We will continue to add expenses identified in the plan (G1) to be transparent about operational costs that are on-going to ensure the success of our programs, staff and facilities as we grow. COVID continued to effect school programs and events, either due to health concerns/guidance, or lack of staff available to implement extra programs or offerings. We hope to return to more normal school business at the start of next school year.

### A description of the aspects of the LCAP that were influenced by specific input from educational partners.

As mentioned above, based on feedback we will focus on sharing resources with our partners school wide so parents can easily access support to assist their children as needed. An Action/Service was added in Goal 3, 3.18 to address this request, providing to support to parents as we work to become better educational partners through workshops, meetings and resources. We will continue to promote parent involvement through our volunteer program and working to bringing back school events that have been on hold during the pandemic. Also to

address the expressed desire of additional school programs from educational partners, we will be adding staff, a Music program (A/S 3.15) and Intervention Teacher (A/S 2.15) to the STEAM staff for 2022-23 school year.					

## **Goals and Actions**

## Goal

Goal #	Description
1	Goal #1: River Islands Academies (RIA) will strategically, and transparently allocate resources based on their ability to
	sustain dynamic teaching and learning and realize continuous improvement in all areas of our program.

An explanation of why the LEA has developed this goal.

RIA recognizes that maintaining high-quality learning environments and highly competent staffing is necessary to ensure student success. This goal was created to be in each school's LCAP in the Academies to cover shared costs/expenses that we designed to meet the needs of each school and its staff and students.

# **Measuring and Reporting Results**

Metric	Baseline	Year 1 Outcome	Year 2 Outcome	Year 3 Outcome	Desired Outcome for 2023–24
Priority 1 A: Staff B: Materials & Supplies C: Facilities	A: 100% of Teachers were properly credentialed and assigned verified by credential lists.  B: Sufficient Instructional Materials were provided to each classroom, for each student verified by inventory lists.  C: Facility remained in good repair verified by the FIT tool.	intern credentials, and 4 were on emergency permits)  B: Sufficient Instructional Materials			A. 100% appropriately credentialed and assigned teachers  B. Maintain sufficient instructional supplies for each classroom and student.  C. Maintain a Good Repair rating on the FIT tool for site inspections.

Metric	Baseline	Year 1 Outcome	Year 2 Outcome	Year 3 Outcome	Desired Outcome for 2023–24
		C: Facility remained in good repair verified by the FIT tool.			

# **Actions**

Action #	Title	Description	Total Funds	Contributing
1.1	1.1 Academies Staff	1.1 Shared costs of staff who service all Academies Schools (Admin, Clerical, IT, Nurse)	\$487,028.00	No
1.2	1.2 Academies Facilities & Operations	1.2 Rent, water, phone, internet, electricity, waste	\$498,565.00	No
1.3	1.3 Academies Contract Services	1.3 Counselor/Therapist, Gardening, Maintenance, Custodial, Student Information System)	\$162,509.00	No
1.4	1.4 Service Fees	1.4 Auditing, Back Office, Legal	\$243,377.00	No
1.5	1.5 Recruitment & Marketing	1.5 Job Fair fees, release time costs, marketing costs of materials to promote the Academies.	\$6,000.00	No
1.6	1.6 SPED Contract Services	1.6 Psych, Speech, OT, behaviorist, Director (BUSD)	\$456,247.00	No
1.7	1.7 Academies Communication Tools	1.7 Website, App	\$9,500.00	No

Action #	Title	Description	Total Funds	Contributing
1.8	1.8 Professional Development and Coaching	1.8 Professional Development and Coaching in CCSS Math and ELA/ELD, lesson design, assessment and technology. Maintain continual learning for teachers and paraprofessionals through release time, after school workshops, webinars, etc.	\$76,800.00	No
1.9	1.9 Compliance Training Program	1.9 On-line training system to deliver state mandated trainings to staff electronically. The system will enable digital assignment and tracking of completion of courses/trainings.	\$1,000.00	No
1.10	1.10Conference & Travel	1.10 Conference & Travel expenses for RIA staff	\$4,000.00	No

## Goal Analysis [2021-22]

An analysis of how this goal was carried out in the previous year.

A description of any substantive differences in planned actions and actual implementation of these actions.

Goal 1 was fully implemented with no substantive differences. All of the planned actions in Goal 1 were implemented. The professional development in A/S 1.9 focused on Math, reading comprehension, socio-emotional issues and how to better understand the young brain.

An explanation of material differences between Budgeted Expenditures and Estimated Actual Expenditures and/or Planned Percentages of Improved Services and Estimated Actual Percentages of Improved Services.

We have established that any difference of \$50,000 or more between the budgeted expenditure and the actual estimate would be considered a material difference. The following actions/services fall in that category:

A/S 1.3: The actual amount of facility and operations cost was substantially higher than the amount listed as the estimate for 21-22. Looking back at actual costs, they were very close to what was in the adopted budget, so the conclusion is that there was an error in the estimated amount listed in last years plan, and that the estimated actual is an accurate representation of these costs.

A/S 1/.7 The amount of SPED contracts came in lower than originally planned as there were students who did not need services that were previously thought as needs. All SPED student needs were met in accordance to their IEP goals and services

All of the other actions/services in Goal 1 were implemented and provided within the range set for material difference.

An explanation of how effective the specific actions were in making progress toward the goal.

All of the actions were needed and effective in meeting the goal and the needs of the Organization. Transparency continues to be a goal so our partners are fully aware of our programs and the expenditures needed to support them.

A description of any changes made to the planned goal, metrics, desired outcomes, or actions for the coming year that resulted from reflections on prior practice.

There are no changes to the Goal, metrics or desired outcomes.

There is an addition of two action/services: 1.9 that was needed since we are making a change with our insurance affiliation for 2022-23 school year. Because of this, we needed to find a compliance tool to train staff on state required topics/issues. This on-line program will allow us to continue to meet this area of compliance; and 1.10 that was needed to have an avenue to report out conference and travel expenses for RIA head office staff.

Action 1.6 (21-22) - Food Service was removed and was included in the District Oversight fees in A/S 1.4. With the change to the national school lunch program during COVID, there were no student balances that needed to be settled since all students received free meals in 21-22.

A report of the Total Estimated Actual Expenditures for last year's actions may be found in the Annual Update Table. A report of the Estimated Actual Percentages of Improved Services for last year's actions may be found in the Contributing Actions Annual Update Table.

## **Goals and Actions**

## Goal

Goal #	Description
2	Goal #2: The STEAM Academy will develop, sustain and enhance quality instructional programs to raise student achievement.

An explanation of why the LEA has developed this goal.

The goal of RIA schools is to improve and support student learning in order to raise student achievement for all students. Providing a strong supportive learning program will ensure that students are prepared for secondary education.

# **Measuring and Reporting Results**

Metric	Baseline	Year 1 Outcome	Year 2 Outcome	Year 3 Outcome	Desired Outcome for 2023–24
State Priority 1: Basic Services  A. Teachers appropriately assigned and fully credentialed  B. Access to Instructional Materials  C. Facilities are maintained	97% of teachers are appropriately assigned and fully credentialed in the subject areas, and for the students, they are teaching. Teachers are verified by the STEAM Academy internal audits of credentials.  All students have sufficient access to standards-aligned instructional materials. New materials were purchased this year in the area of math and science	student verified by			A: 100% of teachers will be appropriately assigned.  B: 100% of students will have access to curriculum and materials.  C: 100% of the facilities will be in good-repair.

Metric	Baseline	Year 1 Outcome	Year 2 Outcome	Year 3 Outcome	Desired Outcome for 2023–24
	All of the school facilities are maintained and in good repair. This information was verified by the Williams Report/FIT Report.	C: Facility remained in good repair verified by the FIT tool.			
State Priority 2: Implementation of State Standards  A. Implementation of adopted standards  B. English Learners to access the CA state standards and the EL Standards.	State Priority 2: Implementation of State Standards  A. 100% of students, including English Learners, have access to Instructional materials that are aligned to the Common Core and standards-based Curriculum. Training for teachers on curriculum and teaching strategies is provided.  B. STEAM Academy provides English Learners both integrated and designated English Language	A: Aligned curriculum and Professional Development was provided, verified by inventory lists and PD schedules.  B: Teachers used technology to deliver daily CC aligned lessons and assignments, verified by teacher lesson plans and student work.  C: English Learners were provided with integrated ELD within their classrooms through the use of adopted curriculum. Students also received weekly designated ELD in			A. 100% of teacher will have access to CCSS aligned instructional materials and Professional Development in order to teach mandated state standards.  A. Training for teachers on curriculum and teaching strategies will be verified by professional Development schedules/sign-in sheets/ and conference registrations.  B. Authorized teachers will teach ELD, with standards-aligned materials,

Metric	Baseline	Year 1 Outcome	Year 2 Outcome	Year 3 Outcome	Desired Outcome for 2023–24
	Development instruction daily.	small group lessons with our EL Instructional Aide.			which were specifically designed and appropriate for EL instruction.
State Priority 4: Pupil Achievement A. State assessments  D. Percentage of English Learner pupils that make progress toward English Proficiency.  E. English Learner reclassification rate  NA: B) API, C) College and Career, F) AP exams, G) EAP results	State Priority 4: Pupil Achievement  A. Increase the percentage of all students and subgroups of students meeting standards in ELA and Math, verified CAASPP reports. We did not administer the SBAC exams in 19.20 due to COVID-19 so there is no SBAC data to report in this area as a baseline.  2020-21 MAP ELA Assessments show that: 55% of students assessed were at grade level.  2020-21 MAP Math Assessments show that: 52% of students assessed were at grade level.	Assessments show that: 42% of students assessed were at grade level.  D: EL Progress: This data point was not configured on the CA			A: ELA standard met or exceeded: we will maintain or exceed the baseline CAASPP scores set from spring 2021.  A: Math standard met or exceeded: we will maintain or exceed the base line CAASPP scores set from spring 2021.  D: EL Progress: English Learners will continue to show progress annually verified on the Dashboard.  E. English Learners will be reclassified and the rate reported, verified by the ELD Language skills Appraisal.

Metric	Baseline	Year 1 Outcome	Year 2 Outcome	Year 3 Outcome	Desired Outcome for 2023–24
	D: EL Progress: This data point was not configured on the CA Dashboard due to COVID-19  E. Increase the percentage of English Language Learners				
	that will be reclassified, verified by the ELD Language skills Appraisal.				
State Priority 5: Pupil Engagement A. School Attendance B. Chronic absenteeism C. Middle school dropout rate D, E). High school dropout and High school graduation rates are not applicable to a K-8 school	A. Attendance rate for 2019-20 was 96%  B. Chronic absenteeism rate for 2019-20 was 5%.  C.Middle school dropout rate 2019-20 was 0%	A. Attendance rate for 2021-22 was 91.82%  B. Chronic absenteeism rate for 2021-22 was 8.8%.  C.Middle school dropout rate 2021-22 was 0%			A. Maintain or increase the Attendance rate baseline of 96%  B. Maintain or decrease a Chronic Absence 5%  C. Maintain Middle School Dropout Rate of 0%
State Priority 7: Course Access A. Abroad course of study B. Programs/Services developed and	State Priority 7: Course Access A, B, C: All students, including unduplicated and students with exceptional needs,	A, B, C: Class assignments and schedules verify that all students, including unduplicated and students with			A, B, C: all students will continue to have access to a broad course of study, rigorous curriculum and assignments as

Metric	Baseline	Year 1 Outcome	Year 2 Outcome	Year 3 Outcome	Desired Outcome for 2023–24
provided to unduplicated pupils C. Programs/Services developed and provided to individuals with exceptional needs	have access to the rigorous curriculum and assignments through their individual devices, verified by class assignments and class schedules.	exceptional needs, had access to the rigorous curriculum and assignments through their individual devices.			verified by assignments and class schedules.

# **Actions**

Action #	Title	Description	Total Funds	Contributing
2.1	2.1 Professional Development and Coaching	2.1 Professional Development and Coaching in CCSS Math and ELA/ELD, lesson design, assessment and technology. Maintain continual learning for teachers and paraprofessionals through release time, after school workshops, webinars, etc.	\$0.00	No
2.2	2.2 Conference and Workshop Expenses	2.2 Conference Expenses: TK-8 teachers and administrators will attend conferences, workshops and trainings to increase knowledge and skills in a variety of content areas. Information learned will be shared with the other staff and the Governing Board.	\$5,000.00	No
2.3	2.3 Certificated Staff	2.3 Retain/Maintain number of certificated teachers to maintain class sizes. Teachers will be hired to accommodate growth and replace leaving staff as needed. (salaries & benefits)	\$2,637,826.00	No
2.4	2.4 Job Fairs and Recruitment	2.4 Recruit qualified teachers. Attend job and recruitment fairs to seek and hire teachers/staff as needed.	\$1,000.00	No

Action #	Title	Description	Total Funds	Contributing
2.5	2.5 Paraprofessionals and Instructional Aides	2.5 Classroom paraprofessionals and instructional aides to support classrooms and school programs, as needed. To include training and materials	\$399,158.00	Yes
2.6	2.6 Residents & Induction Program	2.6 Resident Program for potential teachers: Resident Stipend Materials & Supplies  Induction Program for new teachers: County fees for Induction Program Stipends for Induction Support Providers Stipends for Intern Teacher Support Providers	\$8,000.00	No
2.7	2.7 Core and Supplement Curriculum; Program/license Subscriptions	2.7 Purchase core and supplemental curriculum and renew subscriptions as data indicates. Ensure that new classrooms, to accommodate growth, are set up and equip with grade appropriate instructional materials	\$164,800.00	No
2.8	2.8 Support Personnel training/shadow time	2.8 costs to provide training and shadow time for support personnel	\$2,500.00	No
2.9	2.9 School Technology (student devices) (Classroom, Teacher, Office & Campus)	2.9 Maintain reliable one-to-one device inventory and software for student access to core and supplemental curriculum. Purchase student devices and software to accommodate replacements as needed.  Maintain classroom technology, updates as needed (to include the installation of new boards and professional development for staff use) including Teacher technology. Office/Admin staff technology; campus wide technology	\$128,000.00	No

Action #	Title	Description	Total Funds	Contributing
2.10	2.10 EL Services	2.10 Personnel to provide EL Services, and Professional Development/Coaching to assist with implementation of research based effective instruction to English Learners. Program materials to use with English Learners in individual and small group settings.	\$25,000.00	
2.11	2.11 Release time expenses for Professional Development	2.11 Provide substitutes for release time for teachers as needed to participate in Lesson Study, Professional Learning Community Opportunities in the all curricular areas	\$3,000.00	No
2.12	2.12 After School Student Support	2.12 After School tutoring: Additional intensive tutoring will be provided for 2 additional days per week for students identified as needed additional support.	\$7,300.00	No
2.13	2.13 Local Assessment Program/System	2.13 Gain historical on-going student academic data; maintain computer based assessment program.	\$8,000.00	No
2.14	2.14 Instructional Material & Supplies	2.14 Consumable materials for classroom and school wide events/projects	\$25,750.00	
2.15	2.15 Intervention Staff	2.15 Intervention Teacher to provide specialized instruction for students who are below grade level and at risk for retention. This teacher will work in coordination with our Education Specialist and Classroom Teachers to determine student participation eligibility.	\$90,000.00	Yes

Action #	Title	Description	Total Funds	Contributing
2.16	2.16 After school Tutoring	2.16 All instructional Staff provides after school tutoring to identified students within their classes. Students will receive intensive support to address student learning needs.	\$273,169.00	Yes
2.17	2.17 Program Administrator	2.17 Administrator/instructional coach to assist staff with curriculum and instructional strategy implementation, coordination of professional development and other administrative duties.	\$56,000.00	Yes

## Goal Analysis [2021-22]

An analysis of how this goal was carried out in the previous year.

A description of any substantive differences in planned actions and actual implementation of these actions.

The majority of Actions/Services in Goal 2 were implemented as planned and without interruption. The following A/S had a change or delay from the original plan:

- 2.12- After School Student support was originally planned to provide a space and support to students to complete homework a couple of times a week. We did not implement this A/S because we could not find staff. We will keep the A/S in the plan again next year with hopes that we can staff the program moving forward.
- 2.17- After School Tutoring was modified in its implementation based on the COVID guidance and rates at the start of the school year. In the fall, teachers used after school time to check in with students who were on quarantines due to COVID, or COVID exposures, making sure the students stayed connected to the educational program, and provided assistance as needed on work assigned. Regular after school weekly tutoring began in March once COVID guidance lifted restrictions between different student groups.

An explanation of material differences between Budgeted Expenditures and Estimated Actual Expenditures and/or Planned Percentages of Improved Services and Estimated Actual Percentages of Improved Services.

We have established that any difference of \$50,000 or more between the budgeted expenditure and the actual estimate would be considered a material difference. The following actions/services fall in that category:

A/S 2.3 The cost for certificated staff was lower than originally estimated due to staff changes and open positions being filled by teachers at a lower rate of pay.

A/S 2.6 The cost for Intervention staff was budgeted at \$0 since there was not a staff member hired at the time the LCAP was approved to provide this service to students. After the school year began, we were able to use TK teachers to provide intervention services in the afternoons to students in need, and therefore are reporting a portion of their salaries in this action to represent the cost accrued for 21-22.

All of the other actions/services in Goal 2 were implemented and provided within the range set for material difference.

An explanation of how effective the specific actions were in making progress toward the goal.

All of the Actions/Services were effective towards making progress on Goal 2, and will continue them in our LCAP. There are no new additions to this goal for 22-23.

A description of any changes made to the planned goal, metrics, desired outcomes, or actions for the coming year that resulted from reflections on prior practice.

The one metric area that we will continue to adapt and focus on is in priority 1, the credential and assignment of teachers. With the continued teacher shortage we have had some teaching assignments that we have not been able to staff with fully credentialed teachers. Our goal is to always hire fully credentialed teachers whenever possible, but we do think that the Intern teachers we have hired are strong educators who are committed to excelling in their classrooms. We have made extra efforts to recruit teachers by hosting 2 job fairs, attending job fairs in our county and adjacent county, and offering a finders fee for staff who recommend a person for a teaching position, who follows through with an interview.

We have hired, and will continue to hire Intern teachers when needed, and will work with them through their programs to be effective teachers for our students.

A new action/service added to Goal 2 this year is A/S 2.17- Program Administrator. This staff member has been working with new teachers, instructional aides and campus monitors for STEAM already this year in a split position between the two schools, but STEAM will now assume part of the cost of the position beginning in 22-23 school year. A/S 2.9 and 2.14 were combined into one action/service to address the technology needs of the school.

A report of the Total Estimated Actual Expenditures for last year's actions may be found in the Annual Update Table. A report of the Estimated Actual Percentages of Improved Services for last year's actions may be found in the Contributing Actions Annual Update Table.

## **Goals and Actions**

## Goal

Goal #	Description
3	Goal #3-The STEAM Academy will provide a safe and welcoming learning environment that fosters a respectful and collaborative culture for students, parents, and staff.

#### An explanation of why the LEA has developed this goal.

River Islands Technology Academy knows that by fostering a respectful, inclusive and collaborative culture, it will ensure the social emotional well-being, and a safe environment for all children. Creating such an environment takes the help of many parties working together; staff, parents and students working together towards common goals and ideas.

# **Measuring and Reporting Results**

Metric	Baseline	Year 1 Outcome	Year 2 Outcome	Year 3 Outcome	Desired Outcome for 2023–24
Priority 6 Suspension Rate Expulsion Rate Survey results	A. Suspension rates decreased for all students and subgroups of students, verified by CALPADS reports. 2019 Dashboard: 2.2%  B. Maintained a 0% expulsion rate, verified by CALPADS reports.  C. School safety and school connectedness: Improved climate of the school site in regards to student	A: Suspension for 2021-22 was 2.08%  B: Expulsion Rate: maintained at less than 0%  C: Student Survey: students will be annually surveyed for feedback on school climate:  74% of students surveyed like coming to school at STEAM.  69% of students surveyed reported			A. Suspension rates will continue to decline.  B. Maintain a 0% expulsion rate.  C. This was an area with many moving parts. We worked on student climate and morale, by implementing a new mascot, changing the school colors, and adding colorful games on the playground. For teachers and staff, we implemented more

Metric	Baseline	Year 1 Outcome	Year 2 Outcome	Year 3 Outcome	Desired Outcome for 2023–24
	behavior, verified by parent, student, staff surveys, California Healthy Kids survey, and counseling participation roster.	being comfortable with talking with school staff.  76% of students surveyed reported feeling safe at school.			communication, as well as fun incentives during staff meetings to increase school culture.
Priority 3 Parental Involvement	A. Increase parent participation, verified by participation sign-in sheets, SIS Parent Portal Enrollment, and attendance at events.  Parents of STEAM Academy students are given opportunities and encouraged to participate in:  Parent/Teach er conferences Back-to-School Night Open House Parent-Teacher Association (PTA) LCAP Committee Classroom volunteers	exceptional needs students, continued, and is slowly returning			A. B. STEAM academy would like to see 90% participation of parents at events. (like meet the teacher, parent-teacher conferences and open house)  C. Maintain parent participation in student IEP meetings, verified by IEP, SST, 504 parent meetings.

Metric	Baseline	Year 1 Outcome	Year 2 Outcome	Year 3 Outcome	Desired Outcome for 2023–24
	<ul> <li>A number of other community and school-based events</li> <li>Parents are encouraged to use the District Parent Portal</li> </ul>				
	STEAM Academy continues to expand approaches to Communication with parents, including the school website, Facebook page, Alert Solutions messaging service, and School Newsletters.				
	B. In addition to the involvement opportunities listed in Priority 3 A and C:  • Parents of unduplicated pupils are encouraged to participate in parent advisory groups, verified by				

Metric	Baseline	Year 1 Outcome	Year 2 Outcome	Year 3 Outcome	Desired Outcome for 2023–24
	sign-in sheets Increase parent participation in Parent Club activities and fundraising, verified by sign-in sheets, school calendar.				
	C. In addition to the involvement opportunities listed in Priority 3 A and B:  • Parents of students with exceptional needs are invited and encouraged to participate in the Student Study Team, 504 and IEP processes.				
State Priority 8: Other Pupil Outcomes	State Priority 8: Other Pupil Outcomes:	Other Pupil Outcomes:			maintain the baseline percentage of students who attend

Metric	Baseline	Year 1 Outcome	Year 2 Outcome	Year 3 Outcome	Desired Outcome for 2023–24
	Students attending Camps: # 5th graders # 6th graders No students were able to attend camps in 2019, 2020 or 2021. We will establish a baseline in 2021-22	There were still no students who attended Camps in either 5th or 6th grade this school year, so there is no data to report. We are hopeful to establish a baseline from the 22-23 school year participation numbers.			camps after it is established in 22-23

# **Actions**

Action #	Title	Description	Total Funds	Contributing
3.1	3.1 Student Character Program	3.1 Character education program with all staff participating in recognizing students good character. Instructional materials will be purchased for staff, as needed. Teachers will provide instructional time for character education on a daily or weekly basis. Prizes for good character recognition will be given. "Brag Tags" will be used schoolwide, to recognize good student behavior/character within classroom or on the school grounds on an on-going monthly basis. Assemblies to support the Character program will be scheduled.	\$1,500.00	No
3.2	3.2 Office Staff Professional Development	3.2 Continue to work with office staff on public relations and creating a welcoming culture encouraging parent volunteerism.	\$1,500.00	No
3.3	3.3 Afterschool Enrichment Programs	3.3 Support school wide enrichment programs such as: Art, assemblies, STEM and music. Provide opportunities for after school programs such as sports, science olympiad, robotics, chess club, and	\$55,560.00	No

Action #	Title	Description	Total Funds	Contributing
		running club. Materials, resources and stipends/pay for staff running programs.		
3.4	3.4 Physical education	3.4 Health/Physical Education Program Curriculum/Equipment	\$10,000.00	No
3.5	3.5 Counseling & Therapy	3.5 Support students social and emotional well-being with individual, small group counseling and individual therapy.	\$0.00	No
3.6	3.6 Middle School Success Classes	3.6 Expenses for middle school success classes and enrichment	\$7,000.00	No
3.7	3.7 School Safety Equipment	3.7 Review, monitor, implement and maintain a school safety plan and purchase security equipment as needed.	\$4,000.00	No
3.8	3.8 Parent Volunteers/Appreciati on, Staff Appreciation	3.8 Continue to communicate with parent volunteers regarding needs and responsibilities. Staff demonstrates appreciation of volunteers through positive interaction and End of Year Appreciation Celebration. Staff appreciation costs to acknowledge the staff's hard work through out the year	\$3,000.00	No
3.9	3.9 Student Awards and Recognition	3.9 Provide opportunities to acknowledge/reward student success in academics and extracurricular activities.	\$1,000.00	No
3.10	3.10 School Nurse	3.10 A school Nurse will be on site 2 days a week to address the health needs of students, create medical plans as needed and train the staff as needed. The nurse will be able to follow up with families regarding medical issues and impact said issues have on the	\$0.00	No

Action #	Title	Description	Total Funds	Contributing
		education of students. A School Nurse will add an additional facet to our team, enabling us to better address the needs of the whole child.		
3.11	3.11 Student Incentives	3.11 Expenses for student incentive programs and events (AR goals, end of season sports)	\$1,400.00	No
3.12	3.12 Field Trips & Student Camps	3.12 Expenses for grade level field trips: transportation, admission fees, supplies	\$20,000.00	No
3.13	3.13 Virtual Student management system	3.13 Go Guardian costs/license	\$8,000.00	No
3.14	3.14 Classified Staff	3.14 Cost to maintain classified personnel needed to ensure a smoothly run office and school site, encourage attendance, foster good home- school relationships.	\$421,225.00	Yes
3.15	3.15 School check in system	3.15 A self check-in system will be supported for school visitors/volunteers. The system emergency component will be utilized with staff during emergency procedures/situations.	\$500.00	No
3.16	3.16 Parent Support Trainings and Resources	3.16 Coordinated support will be provided to parents to better support their students with the instructional program at home. Workshop/Speakers will be planned to provide parents with information on how to best support their children and how to engage with the school as partners in education.	\$10,000.00	No

# Goal Analysis [2021-22]

An analysis of how this goal was carried out in the previous year.

A description of any substantive differences in planned actions and actual implementation of these actions.

The majority of Actions/Services in Goal 3 were implemented as planned and without interruption. The following A/S had a change or delay from the original plan:

- 3.3 After School Enrichment- we were able to bring back several of our after school programs for students. Some of new programs such as: lego, running and robotic clubs were not able to start this year due to distancing and mixing of group restrictions that were in place for the first half of the school year. We plan on introducing them at the start of next school year and will continue in the plan.
- 3.8 Parent Volunteer Appreciation was not held this school year since we did not have a normal volunteer program running for the entire year. We did invite volunteers back beginning in January 2022, and the return has been slow, but continues to be an area of focus for the academies.
- 3.12 Field Trips & Student Camps- while it was our plan to have these two events return for students, it was not possible for students to attend camps due to the uncertainty of the COVID guidance and availability of open dates/spots at camps. Attempts were made by all grade levels to plan/attend field trips this year, and about half were successful with actually booking the transportation needed to travel to locations. Both a delay in the approval to move forward with attending due to guidance, and the lack of bus drivers contributed to low number of field trips that occurred this school year.

An explanation of material differences between Budgeted Expenditures and Estimated Actual Expenditures and/or Planned Percentages of Improved Services and Estimated Actual Percentages of Improved Services.

We have established that any difference of \$50,000 or more between the budgeted expenditure and the actual estimate would be considered a material difference. The following actions/services fall in that category:

All of the actions/services in Goal 3 were implemented and provided within the range set for material difference.

An explanation of how effective the specific actions were in making progress toward the goal.

All of actions/services were determined to be effective towards reaching Goal 3. We will continue them all in the next year of the plan. There are some a/s that we not fully implemented (3.3, 3.8 and 3.12) and will be a focus to return to normal in the 2022-23 school year.

A description of any changes made to the planned goal, metrics, desired outcomes, or actions for the coming year that resulted from reflections on prior practice.

Changes made to Goal 3 moving forward are:

A/S 3.3 & A/S 3.15 will be combined into one action and service to support and fund enrichment activities for students. Instead of breaking them apart between during and after school, the enrichment activities will all be budgeted together and tracked together moving forward.

The addition of action 3.16 was a direct result of input from parents and their expressed desire to be better able to assist their children with school work at home. We will work to push out coordinated resources to families to help them with this effort. We will also continue to hold Coffee & Chat events to gather input and arrange for speakers to come and talk with parents about ways to best to support their children at home and at school.

A report of the Total Estimated Actual Expenditures for last year's actions may be found in the Annual Update Table. A report of the Estimated Actual Percentages of Improved Services for last year's actions may be found in the Contributing Actions Annual Update Table.

# Increased or Improved Services for Foster Youth, English Learners, and Low-Income Students [2022-23]

Projected LCFF Supplemental and/or Concentration Grants	Projected Additional LCFF Concentration Grant (15 percent)
\$677,974	0

#### Required Percentage to Increase or Improve Services for the LCAP Year

Projected Percentage to Increase or Improve Services for the Coming School Year		LCFF Carryover — Dollar	Total Percentage to Increase or Improve Services for the Coming School Year
10.18%	0.00%	\$0.00	10.18%

The Budgeted Expenditures for Actions identified as Contributing may be found in the Contributing Actions Table.

# **Required Descriptions**

For each action being provided to an entire school, or across the entire school district or county office of education (COE), an explanation of (1) how the needs of foster youth, English learners, and low-income students were considered first, and (2) how these actions are effective in meeting the goals for these students.

#### 2022-23

The STEAM Academy is a single-school Charter with 818 students in grades TK-8. For the 2021-23 school year, the demographics of the student body are: 31% Low Soci-economic; 17% English Learners; and .4% Foster Youth. We do not currently have any students identified as homeless; however, we have policies and funds should the need for services arise. Being a single school district, the unduplicated pupil percentage is 50%, and the majority of the Actions and Services in our LCAP are provided on a school-wide basis.

The Actions/Services in Goal 2 and Goal 3 described below, are principally directed and most effective in meeting the individual and specific needs of our EL and Low-Income students. In our experience, classroom teachers are best able to meet the needs of the students they have within their, class and we are equipping them to do so by providing specialized professional development; keeping class sizes small, providing supplemental curriculum, instructional aides (where warranted) and providing weekly tutoring to their own students to make it intentionally directed towards each students' needs. Additional support with extra tutoring opportunities, Intervention Teacher and an English Learner Paraprofessional all increase the quality of programs school-wide and improve learning services provided to unduplicated students because of additional personnel and related services. In Goal 3, classified staff works to enhance the school-home relationship and free up

time for classroom teachers to work with students in their classrooms to best meet the ends of all students, including high need students as well.

Supplemental Funds are used to provide Actions and Services to help accomplish both Goal 2 and. Goal 3. The Actions and Services specifically targeted towards Unduplicated Students from both goals can be grouped in 3 main categories: Training/Professional Development, Staff, and Programs/Materials.

Supplemental funds used for Training/Professional Development:

A/S 2.10 English Learner Services & Professional Development: After reviewing student data, it was determined that English learners were performing below the level of all students in the area of ELA throughout grade levels. English Learners have unique needs to help them acquire the english language which is needed for accessing the curriculum in the classrooms. An English Learner paraprofessional will provide services to EL students for the purpose of meeting their language acquisition goals through a weekly pull-out program. Students will have services provided at their individual levels in small group settings. A variety of professional learning opportunities will be provided for all staff. Some professional learning is paid with Base some with Supplemental funds, and for that reason this is considered school-wide use. School-wide use is justified because these services are designed to increase learning for, and specific to, English learner pupils and will be paid for with supplemental funds. School-wide is the most effective use of funds because students benefit from teacher growth and these services are principally directed toward meeting the district's goals for unduplicated pupils in state priority two, access to Academic Standards. Weiss & Pasley state, "Ongoing, intensive professional development that focuses on supporting teachers' planning and instruction has a greater chance of influencing teaching practice and in turn, raising student achievement

Supplemental funds used for Staff:

A/S 2.5 Paraprofessionals and Instructional Aides: After examining data, it was determined in many classrooms, that our English Learners and low soci-economic students performed lower than the rate of all students. To address this, paraprofessionals are utilized to support students within the classroom, who need the additional support including English Learners, Low Income and Foster Youth as appropriate. School-wide is the most effective use of funds for this A/S because students benefit from additional instructional support and these services are principally directed toward meeting the district's goals for unduplicated pupils in state priority two, access to Academic Standards, and priority four Pupil Achievement. Additional staff has been used to further continue to support our unduplicated students within the classroom to improve overall student achievement.

A/S 2.15 Intervention Staff: Examining student reading data identified a need for intensive intervention for students below grade level. After looking at the students who fall in this category, it was determined that many were unduplicated students. To address this need, an

Intervention Teacher will provide specialized instruction for students who are below grade level and at risk for retention. This teacher will work in coordination with our Education Specialist and Classroom Teachers to determine student participation eligibility. School-wide is the most effective use of funds because students benefit from specialized instruction designed to address areas of specific need enabling them to make academic growth. This addresses priority four, Pupil Achievement as experience tells us that targeting students in small groups to address areas that they are behind, will enable them to make growth more quickly than if the same needs are addressed within the regular classroom during regular instruction. An additional Intervention Teacher enables students to be grouped appropriately to maximize the time spent within this type of instruction so all students in the group are working on remediating the same skill, or skill set.

A/S 2.17 Program Administrator: After looking at both student and teacher data, it was determined that an additional Program Administrator will be provided using supplemental funds due to the large number of new teachers and students. The Program Administrator will provide hands-on in class support to teachers to help them improve instruction to best serve all our students, including English Learners, Low Income and Foster Youth students. School-wide is the most effective use of funds because students benefit from teacher growth and these services are principally directed toward meeting the district's goals for unduplicated pupils in state priority two, Academic Standards. Weiss & Pasley state, "Ongoing, intensive professional development that focuses on supporting teachers' planning and instruction has a greater chance of influencing teaching practice and in turn, raising student achievement, priority four.

A/S 3.14 Classified Staff: After reviewing student survey data, it was found that unduplicated students felt less connected to their school than students as a whole. To address this issue of connectivity, Office and Campus Monitor Staff will be funded with supplemental funds with the purpose of fostering the home-school relationship with families through the front office and around campus. Campus Monitors will provide services to all students that will free up Teachers to provide student specific services throughout the school day. High Need students benefit from these employees by more targeted focus of instructional staff and by the creation of a welcoming safe learning environment. This will enable us to address state priority 6. School Connectedness and Safety by providing more staff to reach out and make students feel welcome, connected and safe in their environment. Additional staff will be able to pass along concerns to teachers, and school administrators so they can also work with students, and connect them with resources and services as needed.

Supplemental funds used for Programs

A/S 2.17 After school Tutoring: After school Tutoring, is being provided from supplemental funds for identified students within each class, including at-risk students, English Learners, Low- Income and Foster Youth students. Students will receive intensive support to address student learning needs from their own classroom teacher once a week. School-wide is the most effective use of funds because high need students who attend weekly tutoring receive additional learning opportunities to best meet their needs. This action is principally directed toward meeting the district's goals for unduplicated pupils in state priority four, Pupil Achievement by gaining time to have class concepts and standards retaught as needed in small group settings.

A description of how services for foster youth, English learners, and low-income students are being increased or improved by the percentage required.

Based on the Goals and actions as well as the LEA-wide actions described above, NextGeneration STEAM Academy is meeting the minimum percentage requirement.

A description of the plan for how the additional concentration grant add-on funding identified above will be used to increase the number of staff providing direct services to students at schools that have a high concentration (above 55 percent) of foster youth, English learners, and low-income students, as applicable.

NextGeneration STEAM Academy does not have an Unduplicated population above 55%

Staff-to-student ratios by type of school and concentration of unduplicated students	•	Schools with a student concentration of greater than 55 percent
Staff-to-student ratio of classified staff providing direct services to students		
Staff-to-student ratio of certificated staff providing direct services to students		

# 2022-23 Total Expenditures Table

Totals	LCFF Funds	Other State Funds	Local Funds	Federal Funds	Total Funds	Total Personnel	Total Non- personnel
Totals	\$5,998,740.00	\$300,474.00		\$25,000.00	\$6,324,214.00	\$4,193,537.00	\$2,130,677.00

Goal	Action #	Action Title	Student Group(s)	LCFF Funds	Other State Funds	Local Funds	Federal Funds	Total Funds
1	1.1	1.1 Academies Staff	All	\$487,028.00				\$487,028.00
1	1.2	1.2 Academies Facilities & Operations	All	\$498,565.00				\$498,565.00
1	1.3	1.3 Academies Contract Services	All	\$162,509.00				\$162,509.00
1	1.4	1.4 Service Fees	All	\$243,377.00				\$243,377.00
1	1.5	1.5 Recruitment & Marketing	All	\$6,000.00				\$6,000.00
1	1.6	1.6 SPED Contract Services	Students with Disabilities	\$456,247.00				\$456,247.00
1	1.7	1.7 Academies Communication Tools	All	\$9,500.00				\$9,500.00
1	1.8	1.8 Professional Development and Coaching	All	\$61,800.00	\$15,000.00			\$76,800.00
1	1.9	1.9 Compliance Training Program	All	\$1,000.00				\$1,000.00
1	1.10	1.10Conference & Travel	All	\$4,000.00				\$4,000.00
2	2.1	2.1 Professional Development and Coaching	All					\$0.00
2	2.2	2.2 Conference and Workshop Expenses	All	\$5,000.00				\$5,000.00
2	2.3	2.3 Certificated Staff	All Students with Disabilities	\$2,637,826.00				\$2,637,826.00

Goal	Action #	Action Title	Student Croup(a)	I CEE Eurodo	Other State Funds	Local Funds	Fodoral Funda	Total Funda
		Action Title	Student Group(s)	LCFF Funds	Other State Funds	Local Funds	Federal Funds	Total Funds
2	2.4	2.4 Job Fairs and Recruitment	All	\$1,000.00				\$1,000.00
2	2.5	2.5 Paraprofessionals and Instructional Aides	English Learners Foster Youth Low Income	\$149,684.00	\$249,474.00			\$399,158.00
2	2.6	2.6 Residents & Induction Program	All	\$8,000.00				\$8,000.00
2	2.7	2.7 Core and Supplement Curriculum; Program/license Subscriptions	All	\$164,800.00				\$164,800.00
2	2.8	2.8 Support Personnel training/shadow time	All	\$2,500.00				\$2,500.00
2	2.9	2.9 School Technology (student devices) (Classroom, Teacher, Office & Campus)	All	\$128,000.00				\$128,000.00
2	2.10	2.10 EL Services					\$25,000.00	\$25,000.00
2	2.11	2.11 Release time expenses for Professional Development	All	\$3,000.00				\$3,000.00
2	2.12	2.12 After School Student Support	All	\$7,300.00				\$7,300.00
2	2.13	2.13 Local Assessment Program/System	All	\$8,000.00				\$8,000.00
2	2.14	2.14 Instructional Material & Supplies		\$25,750.00				\$25,750.00
2	2.15	2.15 Intervention Staff	English Learners Foster Youth Low Income	\$54,000.00	\$36,000.00			\$90,000.00
2	2.16	2.16 After school Tutoring	English Learners Foster Youth Low Income	\$273,169.00				\$273,169.00
2	2.17	2.17 Program Administrator	English Learners Foster Youth Low Income	\$56,000.00				\$56,000.00

Goal	Action #	Action Title	Student Group(s)	LCFF Funds	Other State Funds	Local Funds	Federal Funds	Total Funds
3	3.1	3.1 Student Character Program	All	\$1,500.00				\$1,500.00
3	3.2	3.2 Office Staff Professional Development	All	\$1,500.00				\$1,500.00
3	3.3	3.3 Afterschool Enrichment Programs	All	\$55,560.00				\$55,560.00
3	3.4	3.4 Physical education	All	\$10,000.00				\$10,000.00
3	3.5	3.5 Counseling & Therapy	All					\$0.00
3	3.6	3.6 Middle School Success Classes	All	\$7,000.00				\$7,000.00
3	3.7	3.7 School Safety Equipment	All	\$4,000.00				\$4,000.00
3	3.8	3.8 Parent Volunteers/Appreciati on, Staff Appreciation	All	\$3,000.00				\$3,000.00
3	3.9	3.9 Student Awards and Recognition	All	\$1,000.00				\$1,000.00
3	3.10	3.10 School Nurse	All					\$0.00
3	3.11	3.11 Student Incentives	All	\$1,400.00				\$1,400.00
3	3.12	3.12 Field Trips & Student Camps	All	\$20,000.00				\$20,000.00
3	3.13	3.13 Virtual Student management system	All	\$8,000.00				\$8,000.00
3	3.14	3.14 Classified Staff	English Learners Foster Youth Low Income	\$421,225.00				\$421,225.00
3	3.15	3.15 School check in system	All	\$500.00				\$500.00
3	3.16	3.16 Parent Support Trainings and Resources	All	\$10,000.00				\$10,000.00

# 2022-23 Contributing Actions Table

1. Projected LCFF Base Grant	2. Projected LCFF Supplemental and/or Concentration Grants	3. Projected Percentage to Increase or Improve Services for the Coming School Year (2 divided by	LCFF Carryover — Percentage (Percentage from Prior Year)	Total Percentage to Increase or Improve Services for the Coming School Year (3 + Carryover	4. Total Planned Contributing Expenditures (LCFF Funds)	5. Total Planned Percentage of Improved Services (%)	Planned Percentage to Increase or Improve Services for the Coming School Year (4 divided by 1, plus 5)	Totals by Type	Total LCFF Funds
\$6,661,163	\$677,974	10.18%	0.00%	10.18%	\$954,078.00	0.00%	14.32 %	Total:	\$954,078.00
								LEA-wide Total:	\$954,078.00
								Limited Total:	\$0.00
								Schoolwide Total:	\$0.00

Goal	Action #	Action Title	Contributing to Increased or Improved Services?	Scope	Unduplicated Student Group(s)	Location	Planned Expenditures for Contributing Actions (LCFF Funds)	Planned Percentage of Improved Services (%)
2	2.5	2.5 Paraprofessionals and Instructional Aides	Yes	LEA-wide	English Learners Foster Youth Low Income	All Schools	\$149,684.00	
2	2.15	2.15 Intervention Staff	Yes	LEA-wide	English Learners Foster Youth Low Income	All Schools	\$54,000.00	
2	2.16	2.16 After school Tutoring	Yes	LEA-wide	English Learners Foster Youth Low Income	All Schools	\$273,169.00	
2	2.17	2.17 Program Administrator	Yes	LEA-wide	English Learners Foster Youth Low Income		\$56,000.00	
3	3.14	3.14 Classified Staff	Yes	LEA-wide	English Learners Foster Youth Low Income		\$421,225.00	

# 2021-22 Annual Update Table

Totals	Last Year's Total Planned Expenditures (Total Funds)	Total Estimated Expenditures (Total Funds)	
Totals	\$5,735,133.00	\$5,698,245.40	

Last Year's Goal #	Last Year's Action #	Prior Action/Service Title	Contributed to Increased or Improved Services?	Last Year's Planned Expenditures (Total Funds)	Estimated Actual Expenditures (Input Total Funds)
1	1.1	1.1 Academies Staff	No	\$278,840.00	\$295,396.00
1	1.2	1.2 Academies Facilities & Operations	No	\$505,555.00	\$474,361.00
1	1.3	1.3 Academies Contract Services	No	\$141,110.00	\$319,526.00
1	1.4 Service Fees		No	\$240,098.00	\$256,425.00
1	1.5	1.5 Recruitment & Marketing		\$6,000.00	\$4,643.20
1	1.6	1.6 Food Service	No	\$3,000.00	\$0
1	1.7	1.7 SPED Contract Services	No	\$441,047.00	\$341,619.00
1	1.8	1.8 Academies Communication Tools	No	\$9,500.00	\$3,850.00
1	1.9	1.9 Professional Development and Coaching	No	\$80,795.00	\$78,800.00
2	2.1	2.1 Professional Development and Coaching	No	\$0.00	\$0
2022 22 1 1		for North Comment or CTEANA A confirm			D FO - £ 77

Last Year's Goal #	Last Year's Action #	Prior Action/Service Title	Contributed to Increased or Improved Services?	Last Year's Planned Expenditures (Total Funds)	Estimated Actual Expenditures (Input Total Funds)
2	2.2	2.2 Conference and Workshop Expenses	No	\$5,000.00	\$8,050.00
2	2.3	2.3 Certificated Staff	No	\$2,747,375.00	\$2,530,821.05
2	2.4	2.4 Job Fairs and Recruitment	No	\$1,000.00	\$1,406.00
2	2.5	2.5 Paraprofessionals and Instructional Aides	Yes	\$338,509.00	\$330,241.00
2	2.6	2.6 Residents & Induction Program	No	\$8,000.00	\$7,100.00
2	2.7	2.7 Core and Supplement Curriculum; Program/license Subscriptions	No	\$150,410.00	\$195,000.00
2	2.8	2.8 Support Personnel training/shadow time	No	\$2,500.00	\$0
2	2.9	2.9 Student Technology (devices)	No	\$108,000.00	\$136,000.00
2	2.10	2.10 EL Services & Professional Development	No	\$24,607.00	\$21,346.00
2	2.11	2.11 Release time expenses for Professional Development	No	\$3,000.00	\$2,000.00
2	2.12	2.12 After School Student Support	No	\$7,300.00	\$0.0
2	2.13	2.13 Local Assessment Program/System	No	\$7,000.00	\$8,712.00
2	2.14	2.14 School Technology (Classroom, Teacher, Office & Campus)	No	\$20,000.00	\$15,000.00

Last Year's Goal #	Last Year's Action #	Prior Action/Service Title	Contributed to Increased or Improved Services?	Last Year's Planned Expenditures (Total Funds)	Estimated Actual Expenditures (Input Total Funds)
2	2.15	2.15 Instructional Material & Supplies		\$25,000.00	\$16,300.00
2	2.16	2.16 Intervention Staff	Yes	\$0.00	\$99,076.50
2	2.17	2.17 After school Tutoring	Yes	\$289,972.00	\$274,014.10
3	3.1	3.1 Student Character Program	No	\$1,500.00	\$1,146.82
3	3.2	3.2 Office Staff Professional Development	No	\$1,500.00	\$0
3	3.3	3.3 Afterschool Enrichment Programs	No	\$10,060.00	\$4,300
3	3.4	3.4 Physical education	No	\$10,000.00	\$3,945.00
3	3.5	3.5 Counseling & Therapy	No	\$0.00	\$0
3	3.6	3.6 Middle School Success Classes	No	\$2,500.00	\$2,215.17
3	3.7	3.7 School Safety Equipment	No	\$2,000.00	\$6,268.87
3	3.8	3.8 Parent Volunteers/Appreciation, Staff Appreciation	No	\$3,000.00	\$2,400.35
3	3.9	3.9 Student Awards and Recognition	No	\$1,000.00	\$1,505.42
3	3.10	3.10 School Nurse	No	\$0.00	\$0.0
3	3.11	3.11 Student Incentives	No	\$1,400.00	\$300.00

Last Year's Goal #	Last Year's Action #			Last Year's Planned Expenditures (Total Funds)	Estimated Actual Expenditures (Input Total Funds)
3	3.12	3.12 Field Trips & Student Camps	No	\$20,000.00	\$21,027.50
3	3.13	3.13 Virtual Student management system	No	\$10,000.00	\$7,638.00
3	3.14	1.14 Classified Staff	Yes	\$207,555.00	\$206,116.00
3	3.15	3.15 Enrichment Programs	No	\$20,500.00	\$21,402.46
3	3.16	3.16 School check in system	No	\$500.00	\$292.96

# 2021-22 Contributing Actions Annual Update Table

6. Estimated LCFF Supplemental and/or Concentration Grants (Input Dollar Amount)	4. Total Planned Contributing Expenditures (LCFF Funds)	7. Total Estimated Expenditures for Contributing Actions (LCFF Funds)	Difference Between Planned and Estimated Expenditures for Contributing Actions (Subtract 7 from 4)	5. Total Planned Percentage of Improved Services (%)	8. Total Estimated Percentage of Improved Services (%)	Difference Between Planned and Estimated Percentage of Improved Services (Subtract 5 from 8)
704,268.00	\$645,138.00	\$777,351.20	(\$132,213.20)	0.00%	0.00%	0.00%

Last Year's Goal #	Last Year's Action #	Prior Action/Service Title	Contributing to Increased or Improved Services?	Last Year's Planned Expenditures for Contributing Actions (LCFF Funds)	Estimated Actual Expenditures for Contributing Actions (Input LCFF Funds)	Planned Percentage of Improved Services	Estimated Actual Percentage of Improved Services (Input Percentage)
2	2.5	2.5 Paraprofessionals and Instructional Aides	Yes	\$147,611.00	198,144.60		
2	2.16	2.16 Intervention Staff	Yes		\$99,076.50		
2	2.17	2.17 After school Tutoring	Yes	\$289,972.00	\$274,014.10		
3	3.14	1.14 Classified Staff	Yes	\$207,555.00	\$206,116.00		

# 2021-22 LCFF Carryover Table

Å	D. Estimated Actual LCFF Base Grant Input Dollar Amount)	6. Estimated Actual LCFF Supplemental and/or Concentration Grants	LCFF Carryover — Percentage (Percentage from Prior Year)	10. Total Percentage to Increase or Improve Services for the Current School Year (6 divided by 9 + Carryover %)	Estimated Actual Expenditures for Contributing	8. Total Estimated Actual Percentage of Improved Services (%)	11. Estimated Actual Percentage of Increased or Improved Services (7 divided by 9, plus 8)	12. LCFF Carryover — Dollar Amount (Subtract 11 from 10 and multiply by 9)	13. LCFF Carryover — Percentage (12 divided by 9)
	6,967,426.00	704,268.00	0.00%	10.11%	\$777,351.20	0.00%	11.16%	\$0.00	0.00%

### Instructions

**Plan Summary** 

**Engaging Educational Partners** 

**Goals and Actions** 

Increased or Improved Services for Foster Youth, English Learners, and Low-Income Students

For additional questions or technical assistance related to the completion of the Local Control and Accountability Plan (LCAP) template, please contact the local county office of education (COE), or the California Department of Education's (CDE's) Local Agency Systems Support Office, by phone at 916-319-0809 or by email at <a href="mailto:lcff@cde.ca.gov">lcff@cde.ca.gov</a>.

### Introduction and Instructions

The Local Control Funding Formula (LCFF) requires local educational agencies (LEAs) to engage their local educational partners in an annual planning process to evaluate their progress within eight state priority areas encompassing all statutory metrics (COEs have 10 state priorities). LEAs document the results of this planning process in the LCAP using the template adopted by the State Board of Education.

The LCAP development process serves three distinct, but related functions:

- Comprehensive Strategic Planning: The process of developing and annually updating the LCAP supports comprehensive strategic planning (California Education Code [EC] Section 52064[e][1]). Strategic planning that is comprehensive connects budgetary decisions to teaching and learning performance data. LEAs should continually evaluate the hard choices they make about the use of limited resources to meet student and community needs to ensure opportunities and outcomes are improved for all students.
- Meaningful Engagement of Educational Partners: The LCAP development process should result in an LCAP that reflects decisions made through meaningful engagement (EC Section 52064[e][1]). Local educational partners possess valuable perspectives and insights about an LEA's programs and services. Effective strategic planning will incorporate these perspectives and insights in order to identify potential goals and actions to be included in the LCAP.
- Accountability and Compliance: The LCAP serves an important accountability function because aspects of the LCAP template require LEAs to show that they have complied with various requirements specified in the LCFF statutes and regulations, most notably:
  - o Demonstrating that LEAs are increasing or improving services for foster youth, English learners, and low-income students in proportion to the amount of additional funding those students generate under LCFF (*EC* Section 52064[b][4-6]).
  - Establishing goals, supported by actions and related expenditures, that address the statutory priority areas and statutory metrics (EC sections 52064[b][1] and [2]).
  - o Annually reviewing and updating the LCAP to reflect progress toward the goals (EC Section 52064[b][7]).

The LCAP template, like each LEA's final adopted LCAP, is a document, not a process. LEAs must use the template to memorialize the outcome of their LCAP development process, which should: (a) reflect comprehensive strategic planning (b) through meaningful engagement with educational partners that (c) meets legal requirements, as reflected in the final adopted LCAP. The sections included within the LCAP template do not and cannot reflect the full development process, just as the LCAP template itself is not intended as a tool for engaging educational partners.

If a county superintendent of schools has jurisdiction over a single school district, the county board of education and the governing board of the school district may adopt and file for review and approval a single LCAP consistent with the requirements in *EC* sections 52060, 52062, 52066, 52068, and 52070. The LCAP must clearly articulate to which entity's budget (school district or county superintendent of schools) all budgeted and actual expenditures are aligned.

The revised LCAP template for the 2021–22, 2022–23, and 2023–24 school years reflects statutory changes made through Assembly Bill 1840 (Committee on Budget), Chapter 243, Statutes of 2018. These statutory changes enhance transparency regarding expenditures on actions included in the LCAP, including actions that contribute to meeting the requirement to increase or improve services for foster youth, English learners, and low-income students, and to streamline the information presented within the LCAP to make adopted LCAPs more accessible for educational partners and the public.

At its most basic, the adopted LCAP should attempt to distill not just what the LEA is doing for students in transitional kindergarten through grade twelve (TK–12), but also allow educational partners to understand why, and whether those strategies are leading to improved opportunities and outcomes for students. LEAs are strongly encouraged to use language and a level of detail in their adopted LCAPs intended to be meaningful and accessible for the LEA's diverse educational partners and the broader public.

In developing and finalizing the LCAP for adoption, LEAs are encouraged to keep the following overarching frame at the forefront of the strategic planning and educational partner engagement functions:

Given present performance across the state priorities and on indicators in the California School Dashboard (Dashboard), how is the LEA using its budgetary resources to respond to TK–12 student and community needs, and address any performance gaps, including by meeting its obligation to increase or improve services for foster youth, English learners, and low-income students?

LEAs are encouraged to focus on a set of metrics and actions that the LEA believes, based on input gathered from educational partners, research, and experience, will have the biggest impact on behalf of its TK–12 students.

These instructions address the requirements for each section of the LCAP, but may include information about effective practices when developing the LCAP and completing the LCAP itself. Additionally, information is included at the beginning of each section emphasizing the purpose that each section serves.

# Plan Summary Purpose

A well-developed Plan Summary section provides a meaningful context for the LCAP. This section provides information about an LEA's community as well as relevant information about student needs and performance. In order to provide a meaningful context for the rest of the LCAP, the content of this section should be clearly and meaningfully related to the content included in the subsequent sections of the LCAP.

# **Requirements and Instructions**

**General Information** – Briefly describe the LEA, its schools, and its students in grades TK–12, as applicable to the LEA. For example, information about an LEA in terms of geography, enrollment, or employment, the number and size of specific schools, recent community challenges, and other such information as an LEA wishes to include can enable a reader to more fully understand an LEA's LCAP.

**Reflections:** Successes – Based on a review of performance on the state indicators and local performance indicators included in the Dashboard, progress toward LCAP goals, local self-assessment tools, input from educational partners, and any other information, what progress is the LEA most proud of and how does the LEA plan to maintain or build upon that success? This may include identifying specific examples of how past increases or improvements in services for foster youth, English learners, and low-income students have led to improved performance for these students.

**Reflections:** Identified Need – Referring to the Dashboard, identify: (a) any state indicator for which overall performance was in the "Red" or "Orange" performance category or any local indicator where the LEA received a "Not Met" or "Not Met for Two or More Years" rating AND (b) any state indicator for which performance for any student group was two or more performance levels below the "all student" performance. What steps is the LEA planning to take to address these areas of low performance and performance gaps? An LEA that is required to include a goal to address one or more consistently low-performing student groups or low-performing schools must identify that it is required to include this goal and must also identify the applicable student group(s) and/or school(s). Other needs may be identified using locally collected data including data collected to inform the self-reflection tools and reporting local indicators on the Dashboard.

**LCAP Highlights** – Identify and briefly summarize the key features of this year's LCAP.

**Comprehensive Support and Improvement** – An LEA with a school or schools identified for comprehensive support and improvement (CSI) under the Every Student Succeeds Act must respond to the following prompts:

- Schools Identified: Identify the schools within the LEA that have been identified for CSI.
- **Support for Identified Schools**: Describe how the LEA has or will support the identified schools in developing CSI plans that included a school-level needs assessment, evidence-based interventions, and the identification of any resource inequities to be addressed through the implementation of the CSI plan.
- **Monitoring and Evaluating Effectiveness**: Describe how the LEA will monitor and evaluate the implementation and effectiveness of the CSI plan to support student and school improvement.

# **Engaging Educational Partners**

# **Purpose**

Significant and purposeful engagement of parents, students, educators, and other educational partners, including those representing the student groups identified by LCFF, is critical to the development of the LCAP and the budget process. Consistent with statute, such engagement should support comprehensive strategic planning, accountability, and improvement across the state priorities and locally identified priorities (*EC* Section 52064[e][1]). Engagement of educational partners is an ongoing, annual process.

This section is designed to reflect how the engagement of educational partners influenced the decisions reflected in the adopted LCAP. The goal is to allow educational partners that participated in the LCAP development process and the broader public understand how the LEA engaged educational partners and the impact of that engagement. LEAs are encouraged to keep this goal in the forefront when completing this section.

Statute and regulations specify the educational partners that school districts and COEs must consult when developing the LCAP: teachers, principals, administrators, other school personnel, local bargaining units of the LEA, parents, and students. Before adopting the LCAP, school districts and COEs must share it with the Parent Advisory Committee and, if applicable, to its English Learner Parent Advisory Committee. The superintendent is required by statute to respond in writing to the comments received from these committees. School districts and COEs must also consult with the special education local plan area administrator(s) when developing the LCAP.

Statute requires charter schools to consult with teachers, principals, administrators, other school personnel, parents, and students in developing the LCAP. The LCAP should also be shared with, and LEAs should request input from, schoolsite-level advisory groups, as applicable (e.g., schoolsite councils, English Learner Advisory Councils, student advisory groups, etc.), to facilitate alignment between schoolsite and district-level goals and actions.

Information and resources that support effective engagement, define student consultation, and provide the requirements for advisory group composition, can be found under Resources on the following web page of the CDE's website: <a href="https://www.cde.ca.gov/re/lc/">https://www.cde.ca.gov/re/lc/</a>.

# **Requirements and Instructions**

Below is an excerpt from the 2018–19 *Guide for Annual Audits of K–12 Local Education Agencies and State Compliance Reporting*, which is provided to highlight the legal requirements for engagement of educational partners in the LCAP development process:

#### **Local Control and Accountability Plan:**

For county offices of education and school districts only, verify the LEA:

- a) Presented the local control and accountability plan to the parent advisory committee in accordance with Education Code section 52062(a)(1) or 52068(a)(1), as appropriate.
- b) If applicable, presented the local control and accountability plan to the English learner parent advisory committee, in accordance with Education Code section 52062(a)(2) or 52068(a)(2), as appropriate.

- c) Notified members of the public of the opportunity to submit comments regarding specific actions and expenditures proposed to be included in the local control and accountability plan in accordance with Education Code section 52062(a)(3) or 52068(a)(3), as appropriate.
- d) Held at least one public hearing in accordance with Education Code section 52062(b)(1) or 52068(b)(1), as appropriate.
- e) Adopted the local control and accountability plan in a public meeting in accordance with Education Code section 52062(b)(2) or 52068(b)(2), as appropriate.

**Prompt 1**: "A summary of the process used to engage educational partners and how this engagement was considered before finalizing the LCAP."

Describe the engagement process used by the LEA to involve educational partners in the development of the LCAP, including, at a minimum, describing how the LEA met its obligation to consult with all statutorily required educational partners as applicable to the type of LEA. A sufficient response to this prompt must include general information about the timeline of the process and meetings or other engagement strategies with educational partners. A response may also include information about an LEA's philosophical approach to engaging its educational partners.

Prompt 2: "A summary of the feedback provided by specific educational partners."

Describe and summarize the feedback provided by specific educational partners. A sufficient response to this prompt will indicate ideas, trends, or inputs that emerged from an analysis of the feedback received from educational partners.

Prompt 3: "A description of the aspects of the LCAP that were influenced by specific input from educational partners."

A sufficient response to this prompt will provide educational partners and the public with clear, specific information about how the engagement process influenced the development of the LCAP. The response must describe aspects of the LCAP that were influenced by or developed in response to the educational partner feedback described in response to Prompt 2. This may include a description of how the LEA prioritized requests of educational partners within the context of the budgetary resources available or otherwise prioritized areas of focus within the LCAP. For the purposes of this prompt, "aspects" of an LCAP that may have been influenced by educational partner input can include, but are not necessarily limited to:

- Inclusion of a goal or decision to pursue a Focus Goal (as described below)
- Inclusion of metrics other than the statutorily required metrics
- Determination of the desired outcome on one or more metrics
- Inclusion of performance by one or more student groups in the Measuring and Reporting Results subsection
- Inclusion of action(s) or a group of actions
- Elimination of action(s) or group of actions
- Changes to the level of proposed expenditures for one or more actions

- Inclusion of action(s) as contributing to increased or improved services for unduplicated services
- Determination of effectiveness of the specific actions to achieve the goal
- Determination of material differences in expenditures
- Determination of changes made to a goal for the ensuing LCAP year based on the annual update process
- Determination of challenges or successes in the implementation of actions

# Goals and Actions

# **Purpose**

Well-developed goals will clearly communicate to educational partners what the LEA plans to accomplish, what the LEA plans to do in order to accomplish the goal, and how the LEA will know when it has accomplished the goal. A goal statement, associated metrics and expected outcomes, and the actions included in the goal should be in alignment. The explanation for why the LEA included a goal is an opportunity for LEAs to clearly communicate to educational partners and the public why, among the various strengths and areas for improvement highlighted by performance data and strategies and actions that could be pursued, the LEA decided to pursue this goal, and the related metrics, expected outcomes, actions, and expenditures.

A well-developed goal can be focused on the performance relative to a metric or metrics for all students, a specific student group(s), narrowing performance gaps, or implementing programs or strategies expected to impact outcomes. LEAs should assess the performance of their student groups when developing goals and the related actions to achieve such goals.

# Requirements and Instructions

LEAs should prioritize the goals, specific actions, and related expenditures included within the LCAP within one or more state priorities. LEAs should consider performance on the state and local indicators, including their locally collected and reported data for the local indicators that are included in the Dashboard in determining whether and how to prioritize its goals within the LCAP.

In order to support prioritization of goals, the LCAP template provides LEAs with the option of developing three different kinds of goals:

- Focus Goal: A Focus Goal is relatively more concentrated in scope and may focus on a fewer number of metrics to measure improvement. A Focus
  Goal statement will be time bound and make clear how the goal is to be measured.
- Broad Goal: A Broad Goal is relatively less concentrated in its scope and may focus on improving performance across a wide range of metrics.
- Maintenance of Progress Goal: A Maintenance of Progress Goal includes actions that may be ongoing without significant changes and allows an LEA to track performance on any metrics not addressed in the other goals of the LCAP.

At a minimum, the LCAP must address all LCFF priorities and associated metrics.

#### Focus Goal(s)

**Goal Description:** The description provided for a Focus Goal must be specific, measurable, and time bound. An LEA develops a Focus Goal to address areas of need that may require or benefit from a more specific and data intensive approach. The Focus Goal can explicitly reference the metric(s) by which achievement of the goal will be measured and the time frame according to which the LEA expects to achieve the goal.

**Explanation of why the LEA has developed this goal:** Explain why the LEA has chosen to prioritize this goal. An explanation must be based on Dashboard data or other locally collected data. LEAs must describe how the LEA identified this goal for focused attention, including relevant consultation with educational partners. LEAs are encouraged to promote transparency and understanding around the decision to pursue a focus goal.

#### **Broad Goal**

**Goal Description:** Describe what the LEA plans to achieve through the actions included in the goal. The description of a broad goal will be clearly aligned with the expected measurable outcomes included for the goal. The goal description organizes the actions and expected outcomes in a cohesive and consistent manner. A goal description is specific enough to be measurable in either quantitative or qualitative terms. A broad goal is not as specific as a focus goal. While it is specific enough to be measurable, there are many different metrics for measuring progress toward the goal.

**Explanation of why the LEA has developed this goal:** Explain why the LEA developed this goal and how the actions and metrics grouped together will help achieve the goal.

#### **Maintenance of Progress Goal**

**Goal Description:** Describe how the LEA intends to maintain the progress made in the LCFF State Priorities not addressed by the other goals in the LCAP. Use this type of goal to address the state priorities and applicable metrics not addressed within the other goals in the LCAP. The state priorities and metrics to be addressed in this section are those for which the LEA, in consultation with educational partners, has determined to maintain actions and monitor progress while focusing implementation efforts on the actions covered by other goals in the LCAP.

Explanation of why the LEA has developed this goal: Explain how the actions will sustain the progress exemplified by the related metrics.

#### **Required Goals**

In general, LEAs have flexibility in determining what goals to include in the LCAP and what those goals will address; however, beginning with the development of the 2022–23 LCAP, LEAs that meet certain criteria are required to include a specific goal in their LCAP.

Consistently low-performing student group(s) criteria: An LEA is eligible for Differentiated Assistance for three or more consecutive years based on the performance of the same student group or groups in the Dashboard. A list of the LEAs required to include a goal in the LCAP based on student group performance, and the student group(s) that lead to identification, may be found on the CDE's Local Control Funding Formula web page at <a href="https://www.cde.ca.gov/fg/aa/lc/">https://www.cde.ca.gov/fg/aa/lc/</a>.

• Consistently low-performing student group(s) goal requirement: An LEA meeting the consistently low-performing student group(s) criteria must include a goal in its LCAP focused on improving the performance of the student group or groups that led to the LEA's eligibility for Differentiated

Assistance. This goal must include metrics, outcomes, actions, and expenditures specific to addressing the needs of, and improving outcomes for, this student group or groups. An LEA required to address multiple student groups is not required to have a goal to address each student group; however, each student group must be specifically addressed in the goal. This requirement may not be met by combining this required goal with another goal.

- **Goal Description:** Describe the outcomes the LEA plans to achieve to address the needs of, and improve outcomes for, the student group or groups that led to the LEA's eligibility for Differentiated Assistance.
- Explanation of why the LEA has developed this goal: Explain why the LEA is required to develop this goal, including identifying the student group(s) that lead to the LEA being required to develop this goal, how the actions and associated metrics included in this goal differ from previous efforts to improve outcomes for the student group(s), and why the LEA believes the actions, metrics, and expenditures included in this goal will help achieve the outcomes identified in the goal description.

Low-performing school(s) criteria: The following criteria only applies to a school district or COE with two or more schools; it does not apply to a single-school district. A school district or COE has one or more schools that, for two consecutive years, received the two lowest performance levels on all but one of the state indicators for which the school(s) receive performance levels in the Dashboard and the performance of the "All Students" student group for the LEA is at least one performance level higher in all of those indicators. A list of the LEAs required to include a goal in the LCAP based on school performance, and the school(s) that lead to identification, may be found on the CDE's Local Control Funding Formula web page at <a href="https://www.cde.ca.gov/fg/aa/lc/">https://www.cde.ca.gov/fg/aa/lc/</a>.

- Low-performing school(s) goal requirement: A school district or COE meeting the low-performing school(s) criteria must include a goal in its LCAP focusing on addressing the disparities in performance between the school(s) and the LEA as a whole. This goal must include metrics, outcomes, actions, and expenditures specific to addressing the needs of, and improving outcomes for, the students enrolled at the low-performing school or schools. An LEA required to address multiple schools is not required to have a goal to address each school; however, each school must be specifically addressed in the goal. This requirement may not be met by combining this goal with another goal.
- **Goal Description:** Describe what outcomes the LEA plans to achieve to address the disparities in performance between the students enrolled at the low-performing school(s) and the students enrolled at the LEA as a whole.
- Explanation of why the LEA has developed this goal: Explain why the LEA is required to develop this goal, including identifying the schools(s) that lead to the LEA being required to develop this goal; how the actions and associated metrics included in this goal differ from previous efforts to improve outcomes for the school(s); and why the LEA believes the actions, metrics, and expenditures included in this goal will help achieve the outcomes for students enrolled at the low-performing school or schools identified in the goal description.

#### Measuring and Reporting Results:

For each LCAP year, identify the metric(s) that the LEA will use to track progress toward the expected outcomes. LEAs are encouraged to identify metrics for specific student groups, as appropriate, including expected outcomes that would reflect narrowing of any existing performance gaps.

Include in the baseline column the most recent data associated with this metric available at the time of adoption of the LCAP for the first year of the three-year plan. LEAs may use data as reported on the 2019 Dashboard for the baseline of a metric only if that data represents the most recent available (e.g., high school graduation rate).

Using the most recent data available may involve reviewing data the LEA is preparing for submission to the California Longitudinal Pupil Achievement Data System (CALPADS) or data that the LEA has recently submitted to CALPADS. Because final 2020–21 outcomes on some metrics may not be computable at the time the 2021–24 LCAP is adopted (e.g., graduation rate, suspension rate), the most recent data available may include a point in time calculation taken each year on the same date for comparability purposes.

The baseline data shall remain unchanged throughout the three-year LCAP.

#### Complete the table as follows:

- Metric: Indicate how progress is being measured using a metric.
- Baseline: Enter the baseline when completing the LCAP for 2021–22. As described above, the baseline is the most recent data
  associated with a metric. Indicate the school year to which the data applies, consistent with the instructions above.
- **Year 1 Outcome**: When completing the LCAP for 2022–23, enter the most recent data available. Indicate the school year to which the data applies, consistent with the instructions above.
- Year 2 Outcome: When completing the LCAP for 2023–24, enter the most recent data available. Indicate the school year to which the data applies, consistent with the instructions above.
- Year 3 Outcome: When completing the LCAP for 2024–25, enter the most recent data available. Indicate the school year to which the
  data applies, consistent with the instructions above. The 2024–25 LCAP will be the first year in the next three-year cycle. Completing
  this column will be part of the Annual Update for that year.
- **Desired Outcome for 2023–24**: When completing the first year of the LCAP, enter the desired outcome for the relevant metric the LEA expects to achieve by the end of the 2023–24 LCAP year.

Timeline for completing the "Measuring and Reporting Results" part of the Goal.

Metric	Baseline	Year 1 Outcome	Year 2 Outcome	Year 3 Outcome	Desired Outcome for Year 3 (2023–24)
Enter information in this box when completing the LCAP for <b>2021–22</b> .	Enter information in this box when completing the LCAP for <b>2021–22</b> .	Enter information in this box when completing the LCAP for <b>2022–23</b> . Leave blank until then.	Enter information in this box when completing the LCAP for <b>2023–24</b> . Leave blank until then.	Enter information in this box when completing the LCAP for <b>2024–25</b> . Leave blank until then.	Enter information in this box when completing the LCAP for 2021–22 or when adding a new metric.

The metrics may be quantitative or qualitative; but at minimum, an LEA's LCAP must include goals that are measured using all of the applicable metrics for the related state priorities, in each LCAP year as applicable to the type of LEA. To the extent a state priority does not specify one or more metrics (e.g., implementation of state academic content and performance standards), the LEA must identify a metric to use within the LCAP. For these state priorities, LEAs are encouraged to use metrics based on or reported through the relevant self-reflection tool for local indicators within the Dashboard.

**Actions**: Enter the action number. Provide a short title for the action. This title will also appear in the action tables. Provide a description of the action. Enter the total amount of expenditures associated with this action. Budgeted expenditures from specific fund sources will be provided in the summary tables. Indicate whether the action contributes to meeting the increase or improved services requirement as described in the Increased or Improved Services section using a "Y" for Yes or an "N" for No. (**Note:** for each such action offered on an LEA-wide or schoolwide basis, the LEA will need to provide additional information in the Increased or Improved Summary Section to address the requirements in *California Code of Regulations*, Title 5 [5 *CCR*] Section 15496(b) in the Increased or Improved Services Section of the LCAP).

**Actions for English Learners:** School districts, COEs, and charter schools that have a numerically significant English learner student subgroup must include specific actions in the LCAP related to, at a minimum, the language acquisition programs, as defined in *EC* Section 306, provided to students and professional development activities specific to English learners.

**Actions for Foster Youth**: School districts, COEs, and charter schools that have a numerically significant Foster Youth student subgroup are encouraged to include specific actions in the LCAP designed to meet needs specific to Foster Youth students.

#### **Goal Analysis:**

Enter the LCAP Year.

Using actual annual measurable outcome data, including data from the Dashboard, analyze whether the planned actions were effective in achieving the goal. Respond to the prompts as instructed.

- Describe the overall implementation of the actions to achieve the articulated goal. Include a discussion of relevant challenges and successes experienced with the implementation process. This must include any instance where the LEA did not implement a planned action or implemented a planned action in a manner that differs substantively from how it was described in the adopted LCAP.
- Explain material differences between Budgeted Expenditures and Estimated Actual Expenditures and between the Planned
  Percentages of Improved Services and Estimated Actual Percentages of Improved Services, as applicable. Minor variances in
  expenditures or percentages do not need to be addressed, and a dollar-for-dollar accounting is not required.
- Describe the effectiveness of the specific actions to achieve the articulated goal as measured by the LEA. In some cases, not all actions in a goal will be intended to improve performance on all of the metrics associated with the goal. When responding to this prompt, LEAs may assess the effectiveness of a single action or group of actions within the goal in the context of performance on a single metric or group of specific metrics within the goal that are applicable to the action(s). Grouping actions with metrics will allow for more robust analysis of whether the strategy the LEA is using to impact a specified set of metrics is working and increase transparency for educational partners. LEAs are encouraged to use such an approach when goals include multiple actions and metrics that are not closely associated.
- Describe any changes made to this goal, expected outcomes, metrics, or actions to achieve this goal as a result of this analysis and analysis of the data provided in the Dashboard or other local data, as applicable.

# Increased or Improved Services for Foster Youth, English Learners, and Low-Income Students

### **Purpose**

A well-written Increased or Improved Services section provides educational partners with a comprehensive description, within a single dedicated section, of how an LEA plans to increase or improve services for its unduplicated students in grades TK–12 as compared to all students in grades TK–12, as applicable, and how LEA-wide or schoolwide actions identified for this purpose meet regulatory requirements. Descriptions provided should include sufficient detail yet be sufficiently succinct to promote a broader understanding of educational partners to facilitate their ability to provide input. An LEA's description in this section must align with the actions included in the Goals and Actions section as contributing.

# **Requirements and Instructions**

**Projected LCFF Supplemental and/or Concentration Grants**: Specify the amount of LCFF supplemental and concentration grant funds the LEA estimates it will receive in the coming year based on the number and concentration of low income, foster youth, and English learner students.

**Projected Additional LCFF Concentration Grant (15 percent):** Specify the amount of additional LCFF concentration grant add-on funding, as described in *EC* Section 42238.02, that the LEA estimates it will receive in the coming year.

**Projected Percentage to Increase or Improve Services for the Coming School Year:** Specify the estimated percentage by which services for unduplicated pupils must be increased or improved as compared to the services provided to all students in the LCAP year as calculated pursuant to 5 CCR Section 15496(a)(7).

**LCFF Carryover** — **Percentage:** Specify the LCFF Carryover — Percentage identified in the LCFF Carryover Table. If a carryover percentage is not identified in the LCFF Carryover Table, specify a percentage of zero (0.00%).

**LCFF Carryover** — **Dollar:** Specify the LCFF Carryover — Dollar amount identified in the LCFF Carryover Table. If a carryover amount is not identified in the LCFF Carryover Table, specify an amount of zero (\$0).

**Total Percentage to Increase or Improve Services for the Coming School Year:** Add the Projected Percentage to Increase or Improve Services for the Coming School Year and the Proportional LCFF Required Carryover Percentage and specify the percentage. This is the LEAs percentage by which services for unduplicated pupils must be increased or improved as compared to the services provided to all students in the LCAP year, as calculated pursuant to 5 *CCR* Section 15496(a)(7).

#### Required Descriptions:

For each action being provided to an entire school, or across the entire school district or COE, an explanation of (1) how the needs of foster youth, English learners, and low-income students were considered first, and (2) how these actions are effective in meeting the goals for these students.

For each action included in the Goals and Actions section as contributing to the increased or improved services requirement for unduplicated pupils and provided on an LEA-wide or schoolwide basis, the LEA must include an explanation consistent with 5 *CCR* Section 15496(b). For any such actions continued into the 2021–24 LCAP from the 2017–2020 LCAP, the LEA must determine whether or not the action was effective as expected, and this determination must reflect evidence of outcome data or actual implementation to date.

**Principally Directed and Effective:** An LEA demonstrates how an action is principally directed towards and effective in meeting the LEA's goals for unduplicated students when the LEA explains how:

- It considers the needs, conditions, or circumstances of its unduplicated pupils;
- The action, or aspect(s) of the action (including, for example, its design, content, methods, or location), is based on these
  considerations; and
- The action is intended to help achieve an expected measurable outcome of the associated goal.

As such, the response provided in this section may rely on a needs assessment of unduplicated students.

Conclusory statements that a service will help achieve an expected outcome for the goal, without an explicit connection or further explanation as to how, are not sufficient. Further, simply stating that an LEA has a high enrollment percentage of a specific student group or groups does not meet the increase or improve services standard because enrolling students is not the same as serving students.

For example, if an LEA determines that low-income students have a significantly lower attendance rate than the attendance rate for all students, it might justify LEA-wide or schoolwide actions to address this area of need in the following way:

After assessing the needs, conditions, and circumstances of our low-income students, we learned that the attendance rate of our low-income students is 7 percent lower than the attendance rate for all students. (Needs, Conditions, Circumstances [Principally Directed])

In order to address this condition of our low-income students, we will develop and implement a new attendance program that is designed to address some of the major causes of absenteeism, including lack of reliable transportation and food, as well as a school climate that does not emphasize the importance of attendance. Goal N, Actions X, Y, and Z provide additional transportation and nutritional resources as well as a districtwide educational campaign on the benefits of high attendance rates. (Contributing Action[s])

These actions are being provided on an LEA-wide basis and we expect/hope that all students with less than a 100 percent attendance rate will benefit. However, because of the significantly lower attendance rate of low-income students, and because the actions meet needs most associated with the chronic stresses and experiences of a socio-economically disadvantaged status, we expect that the attendance rate for our low-income students will increase significantly more than the average attendance rate of all other students. (Measurable Outcomes [Effective In])

**COEs and Charter Schools**: Describe how actions included as contributing to meeting the increased or improved services requirement on an LEA-wide basis are principally directed to and effective in meeting its goals for unduplicated pupils in the state and any local priorities as described above. In the case of COEs and charter schools, schoolwide and LEA-wide are considered to be synonymous.

#### For School Districts Only:

#### Actions Provided on an LEA-Wide Basis:

**Unduplicated Percentage > 55 percent:** For school districts with an unduplicated pupil percentage of 55 percent or more, describe how these actions are principally directed to and effective in meeting its goals for unduplicated pupils in the state and any local priorities as described above.

**Unduplicated Percentage < 55 percent:** For school districts with an unduplicated pupil percentage of less than 55 percent, describe how these actions are principally directed to and effective in meeting its goals for unduplicated pupils in the state and any local priorities. Also describe how the actions **are the most effective use of the funds** to meet these goals for its unduplicated pupils. Provide the basis for this determination, including any alternatives considered, supporting research, experience, or educational theory.

#### **Actions Provided on a Schoolwide Basis:**

School Districts must identify in the description those actions being funded and provided on a schoolwide basis, and include the required description supporting the use of the funds on a schoolwide basis.

For schools with 40 percent or more enrollment of unduplicated pupils: Describe how these actions are principally directed to and effective in meeting its goals for its unduplicated pupils in the state and any local priorities.

For school districts expending funds on a schoolwide basis at a school with less than 40 percent enrollment of unduplicated pupils: Describe how these actions are principally directed to and how the actions are the most effective use of the funds to meet its goals for foster youth, English learners, and low-income students in the state and any local priorities.

A description of how services for foster youth, English learners, and low-income students are being increased or improved by the percentage required.

Consistent with the requirements of 5 *CCR* Section 15496, describe how services provided for unduplicated pupils are increased or improved by at least the percentage calculated as compared to the services provided for all students in the LCAP year. To improve services means to grow services in quality and to increase services means to grow services in quantity. Services are increased or improved by those actions in the LCAP that are included in the Goals and Actions section as contributing to the increased or improved services requirement, whether they are provided on an LEA-wide or schoolwide basis or provided on a limited basis to unduplicated students. A limited action is an action that only serves foster youth, English learners, and/or low-income students. This description must address how these action(s) are expected to result in the required proportional increase or improvement in services for unduplicated pupils as compared to the services the LEA provides to all students for the relevant LCAP year.

For any action contributing to meeting the increased or improved services requirement that is associated with a Planned Percentage of Improved Services in the Contributing Summary Table rather than an expenditure of LCFF funds, describe the methodology that was used to determine the contribution of the action towards the proportional percentage. See the instructions for determining the Planned Percentage of Improved Services for information on calculating the Percentage of Improved Services.

A description of the plan for how the additional concentration grant add-on funding identified above will be used to increase the number of staff providing direct services to students at schools that have a high concentration (above 55 percent) of foster youth, English learners, and low-income students, as applicable.

An LEA that receives the additional concentration grant add-on described in *EC* Section 42238.02 is required to demonstrate how it is using these funds to increase the number of staff who provide direct services to students at schools with an enrollment of unduplicated students that is greater than 55 percent as compared to the number of staff who provide direct services to students at schools with an enrollment of unduplicated students that is equal to or less than 55 percent. The staff who provide direct services to students must be certificated staff and/or classified staff employed by the LEA; classified staff includes custodial staff.

Provide the following descriptions, as applicable to the LEA:

An LEA that does not receive a concentration grant or the concentration grant add-on must indicate that a response to this prompt is not applicable.

Identify the goal and action numbers of the actions in the LCAP that the LEA is implementing to meet the requirement to increase the number of staff who provide direct services to students at schools with an enrollment of unduplicated students that is greater than 55 percent.

An LEA that does not have comparison schools from which to describe how it is using the concentration grant add-on funds, such as an LEA that only has schools with an enrollment of unduplicated students that is greater than 55 percent, must describe how it is using the funds to increase the number of credentialed staff, classified staff, or both, including custodial staff, who provide direct services to students at selected schools and the criteria used to determine which schools require additional staffing support.

In the event that an additional concentration grant add-on is not sufficient to increase staff providing direct services to students at a school with an enrollment of unduplicated students that is greater than 55 percent, the LEA must describe how it is using the funds to retain staff providing direct services to students at a school with an enrollment of unduplicated students that is greater than 55 percent.

#### Complete the table as follows:

- Provide the staff-to-student ratio of classified staff providing direct services to students with a concentration of unduplicated students that is 55 percent or less and the staff-to-student ratio of classified staff providing direct services to students at schools with a concentration of unduplicated students that is greater than 55 percent, as applicable to the LEA. The LEA may group its schools by grade span (Elementary, Middle/Junior High, and High Schools), as applicable to the LEA. The staff-to-student ratio must be based on the number of full time equivalent (FTE) staff and the number of enrolled students as counted on the first Wednesday in October of each year.
- Provide the staff-to-student ratio of certificated staff providing direct services to students at schools with a concentration of unduplicated students
  that is 55 percent or less and the staff-to-student ratio of certificated staff providing direct services to students at schools with a concentration of
  unduplicated students that is greater than 55 percent, as applicable to the LEA. The LEA may group its schools by grade span (Elementary,
  Middle/Junior High, and High Schools), as applicable to the LEA. The staff-to-student ratio must be based on the number of FTE staff and the
  number of enrolled students as counted on the first Wednesday in October of each year.

## **Action Tables**

Complete the Data Entry Table for each action in the LCAP. The information entered into this table will automatically populate the other Action Tables. Information is only entered into the Data Entry Table, the Annual Update Table, the Contributing Actions Annual Update Table, and the LCFF Carryover Table. With the exception of the Data Entry Table, the word "input" has been added to column headers to aid in identifying the column(s) where information will be entered. Information is not entered on the remaining Action tables.

The following tables are required to be included as part of the LCAP adopted by the local governing board or governing body:

• Table 1: Total Planned Expenditures Table (for the coming LCAP Year)

- Table 2: Contributing Actions Table (for the coming LCAP Year)
- Table 3: Annual Update Table (for the current LCAP Year)
- Table 4: Contributing Actions Annual Update Table (for the current LCAP Year)
- Table 5: LCFF Carryover Table (for the current LCAP Year)

Note: The coming LCAP Year is the year that is being planned for, while the current LCAP year is the current year of implementation. For example, when developing the 2022–23 LCAP, 2022–23 will be the coming LCAP Year and 2021–22 will be the current LCAP Year.

# **Data Entry Table**

The Data Entry Table may be included in the LCAP as adopted by the local governing board or governing body, but is not required to be included. In the Data Entry Table, input the following information for each action in the LCAP for that applicable LCAP year:

- LCAP Year: Identify the applicable LCAP Year.
- 1. Projected LCFF Base Grant: Provide the total amount of LCFF funding the LEA estimates it will receive for the coming school year, excluding the supplemental and concentration grants and the add-ons for the Targeted Instructional Improvement Grant Program and the Home to School Transportation Program, pursuant to 5 CCR Section 15496(a)(8).
  - See *EC* sections 2574 (for COEs) and 42238.02 (for school districts and charter schools), as applicable, for LCFF apportionment calculations.
- 2. Projected LCFF Supplemental and/or Concentration Grants: Provide the total amount of LCFF supplemental and concentration
  grants the LEA estimates it will receive on the basis of the number and concentration of unduplicated students for the coming school
  year.
- 3. Projected Percentage to Increase or Improve Services for the Coming School Year: This percentage will not be entered; it is calculated based on the Projected LCFF Base Grant and the Projected LCFF Supplemental and/or Concentration Grants, pursuant to 5 CCR Section 15496(a)(8). This is the percentage by which services for unduplicated pupils must be increased or improved as compared to the services provided to all students in the coming LCAP year.
- **LCFF Carryover Percentage:** Specify the LCFF Carryover Percentage identified in the LCFF Carryover Table from the prior LCAP year. If a carryover percentage is not identified in the LCFF Carryover Table, specify a percentage of zero (0.00%).
- Total Percentage to Increase or Improve Services for the Coming School Year: This percentage will not be entered; it is calculated based on the Projected Percentage to Increase or Improve Services for the Coming School Year and the LCFF Carryover —

Percentage. This is the percentage by which the LEA must increase or improve services for unduplicated pupils as compared to the services provided to all students in the coming LCAP year.

- Goal #: Enter the LCAP Goal number for the action.
- Action #: Enter the action's number as indicated in the LCAP Goal.
- Action Title: Provide a title of the action.
- **Student Group(s)**: Indicate the student group or groups who will be the primary beneficiary of the action by entering "All," or by entering a specific student group or groups.
- Contributing to Increased or Improved Services?: Type "Yes" if the action is included as contributing to meeting the increased or improved services; OR, type "No" if the action is **not** included as contributing to meeting the increased or improved services.
- If "Yes" is entered into the Contributing column, then complete the following columns:
  - Scope: The scope of an action may be LEA-wide (i.e., districtwide, countywide, or charterwide), schoolwide, or limited. An action that is LEA-wide in scope upgrades the entire educational program of the LEA. An action that is schoolwide in scope upgrades the entire educational program of a single school. An action that is limited in its scope is an action that serves only one or more unduplicated student groups.
  - Unduplicated Student Group(s): Regardless of scope, contributing actions serve one or more unduplicated student groups.
     Indicate one or more unduplicated student groups for whom services are being increased or improved as compared to what all students receive.
  - Location: Identify the location where the action will be provided. If the action is provided to all schools within the LEA, the LEA must indicate "All Schools." If the action is provided to specific schools within the LEA or specific grade spans only, the LEA must enter "Specific Schools" or "Specific Grade Spans." Identify the individual school or a subset of schools or grade spans (e.g., all high schools or grades transitional kindergarten through grade five), as appropriate.
- **Time Span**: Enter "ongoing" if the action will be implemented for an indeterminate period of time. Otherwise, indicate the span of time for which the action will be implemented. For example, an LEA might enter "1 Year," or "2 Years," or "6 Months."
- Total Personnel: Enter the total amount of personnel expenditures utilized to implement this action.
- **Total Non-Personnel**: This amount will be automatically calculated based on information provided in the Total Personnel column and the Total Funds column.

- **LCFF Funds**: Enter the total amount of LCFF funds utilized to implement this action, if any. LCFF funds include all funds that make up an LEA's total LCFF target (i.e., base grant, grade span adjustment, supplemental grant, concentration grant, Targeted Instructional Improvement Block Grant, and Home-To-School Transportation).
  - Note: For an action to contribute towards meeting the increased or improved services requirement it must include some
    measure of LCFF funding. The action may also include funding from other sources, however the extent to which an action
    contributes to meeting the increased or improved services requirement is based on the LCFF funding being used to implement
    the action.
- Other State Funds: Enter the total amount of Other State Funds utilized to implement this action, if any.
- Local Funds: Enter the total amount of Local Funds utilized to implement this action, if any.
- Federal Funds: Enter the total amount of Federal Funds utilized to implement this action, if any.
- Total Funds: This amount is automatically calculated based on amounts entered in the previous four columns.
- Planned Percentage of Improved Services: For any action identified as contributing, being provided on a Limited basis to unduplicated students, and that does not have funding associated with the action, enter the planned quality improvement anticipated for the action as a percentage rounded to the nearest hundredth (0.00%). A limited action is an action that only serves foster youth, English learners, and/or low-income students.
  - As noted in the instructions for the Increased or Improved Services section, when identifying a Planned Percentage of Improved Services, the LEA must describe the methodology that it used to determine the contribution of the action towards the proportional percentage. The percentage of improved services for an action corresponds to the amount of LCFF funding that the LEA estimates it would expend to implement the action if it were funded.
    - For example, an LEA determines that there is a need to analyze data to ensure that instructional aides and expanded learning providers know what targeted supports to provide to students who are foster youth. The LEA could implement this action by hiring additional staff to collect and analyze data and to coordinate supports for students, which the LEA estimates would cost \$165,000. Instead, the LEA chooses to utilize a portion of existing staff time to analyze data relating to students who are foster youth. This analysis will then be shared with site principals who will use the data to coordinate services provided by instructional assistants and expanded learning providers to target support to students. In this example, the LEA would divide the estimated cost of \$165,000 by the amount of LCFF Funding identified in the Data Entry Table and then convert the quotient to a percentage. This percentage is the Planned Percentage of Improved Service for the action.

# **Contributing Actions Table**

As noted above, information will not be entered in the Contributing Actions Table; however, the 'Contributing to Increased or Improved Services?' column will need to be checked to ensure that only actions with a "Yes" are displaying. If actions with a "No" are displayed or if actions that are contributing are not displaying in the column, use the drop-down menu in the column header to filter only the "Yes" responses.

# **Annual Update Table**

In the Annual Update Table, provide the following information for each action in the LCAP for the relevant LCAP year:

• Estimated Actual Expenditures: Enter the total estimated actual expenditures to implement this action, if any.

# **Contributing Actions Annual Update Table**

In the Contributing Actions Annual Update Table, check the 'Contributing to Increased or Improved Services?' column to ensure that only actions with a "Yes" are displaying. If actions with a "No" are displayed or if actions that are contributing are not displaying in the column, use the drop-down menu in the column header to filter only the "Yes" responses. Provide the following information for each contributing action in the LCAP for the relevant LCAP year:

- 6. Estimated Actual LCFF Supplemental and/or Concentration Grants: Provide the total amount of LCFF supplemental and concentration grants the LEA estimates it will actually receive based on of the number and concentration of unduplicated students in the current school year.
- Estimated Actual Expenditures for Contributing Actions: Enter the total estimated actual expenditure of LCFF funds used to implement this action, if any.
- Estimated Actual Percentage of Improved Services: For any action identified as contributing, being provided on a Limited basis only to unduplicated students, and that does not have funding associated with the action, enter the total estimated actual quality improvement anticipated for the action as a percentage rounded to the nearest hundredth (0.00%).
  - Building on the example provided above for calculating the Planned Percentage of Improved Services, the LEA in the example implements the action. As part of the annual update process, the LEA reviews implementation and student outcome data and determines that the action was implemented with fidelity and that outcomes for foster youth students improved. The LEA reviews the original estimated cost for the action and determines that had it hired additional staff to collect and analyze data and to coordinate supports for students that estimated actual cost would have been \$169,500 due to a cost of living adjustment. The LEA would divide the estimated actual cost of \$169,500 by the amount of LCFF Funding identified in the Data Entry Table and then convert the quotient to a percentage. This percentage is the Estimated Actual Percentage of Improved Services for the action.

# **LCFF Carryover Table**

• **9. Estimated Actual LCFF Base Grant**: Provide the total amount of LCFF funding the LEA estimates it will receive for the current school year, excluding the supplemental and concentration grants and the add-ons for the Targeted Instructional Improvement Grant Program and the Home to School Transportation Program, pursuant to 5 *CCR* Section 15496(a)(8).

• 10. Total Percentage to Increase or Improve Services for the Current School Year: This percentage will not be entered. The percentage is calculated based on the amounts of the Estimated Actual LCFF Base Grant (9) and the Estimated Actual LCFF Supplemental and/or Concentration Grants (6), pursuant to 5 CCR Section 15496(a)(8), plus the LCFF Carryover – Percentage from the prior year. This is the percentage by which services for unduplicated pupils must be increased or improved as compared to the services provided to all students in the current LCAP year.

#### **Calculations in the Action Tables**

To reduce the duplication of effort of LEAs, the Action Tables include functionality such as pre-population of fields and cells based on the information provided in the Data Entry Table, the Annual Update Summary Table, and the Contributing Actions Table. For transparency, the functionality and calculations used are provided below.

#### **Contributing Actions Table**

- 4. Total Planned Contributing Expenditures (LCFF Funds)
  - This amount is the total of the Planned Expenditures for Contributing Actions (LCFF Funds) column
- 5. Total Planned Percentage of Improved Services
  - o This percentage is the total of the Planned Percentage of Improved Services column
- Planned Percentage to Increase or Improve Services for the coming school year (4 divided by 1, plus 5)
  - This percentage is calculated by dividing the Total Planned Contributing Expenditures (4) by the Projected LCFF Base Grant (1), converting
    the quotient to a percentage, and adding it to the Total Planned Percentage of Improved Services (5).

#### **Contributing Actions Annual Update Table**

Pursuant to *EC* Section 42238.07(c)(2), if the Total Planned Contributing Expenditures (4) is less than the Estimated Actual LCFF Supplemental and Concentration Grants (6), the LEA is required to calculate the difference between the Total Planned Percentage of Improved Services (5) and the Total Estimated Actual Percentage of Improved Services (7). If the Total Planned Contributing Expenditures (4) is equal to or greater than the Estimated Actual LCFF Supplemental and Concentration Grants (6), the Difference Between Planned and Estimated Actual Percentage of Improved Services will display "Not Required."

- 6. Estimated Actual LCFF Supplemental and Concentration Grants
  - This is the total amount of LCFF supplemental and concentration grants the LEA estimates it will actually receive based on of the number and concentration of unduplicated students in the current school year.
- 4. Total Planned Contributing Expenditures (LCFF Funds)
  - o This amount is the total of the Last Year's Planned Expenditures for Contributing Actions (LCFF Funds)

- 7. Total Estimated Actual Expenditures for Contributing Actions
  - o This amount is the total of the Estimated Actual Expenditures for Contributing Actions (LCFF Funds)
- Difference Between Planned and Estimated Actual Expenditures for Contributing Actions (Subtract 7 from 4)
  - This amount is the Total Estimated Actual Expenditures for Contributing Actions (7) subtracted from the Total Planned Contributing Expenditures (4)
- 5. Total Planned Percentage of Improved Services (%)
  - o This amount is the total of the Planned Percentage of Improved Services column
- 8. Total Estimated Actual Percentage of Improved Services (%)
  - This amount is the total of the Estimated Actual Percentage of Improved Services column
- Difference Between Planned and Estimated Actual Percentage of Improved Services (Subtract 5 from 8)
  - This amount is the Total Planned Percentage of Improved Services (5) subtracted from the Total Estimated Actual Percentage of Improved Services (8)

#### **LCFF Carryover Table**

- 10. Total Percentage to Increase or Improve Services for the Current School Year (6 divided by 9 + Carryover %)
  - This percentage is the Estimated Actual LCFF Supplemental and/or Concentration Grants (6) divided by the Estimated Actual LCFF Base Grant (9) plus the LCFF Carryover Percentage from the prior year.
- 11. Estimated Actual Percentage of Increased or Improved Services (7 divided by 9, plus 8)
  - This percentage is the Total Estimated Actual Expenditures for Contributing Actions (7) divided by the LCFF Funding (9), then converting the quotient to a percentage and adding the Total Estimated Actual Percentage of Improved Services (8).
- 12. LCFF Carryover Dollar Amount LCFF Carryover (Subtract 11 from 10 and multiply by 9)
  - If the Estimated Actual Percentage of Increased or Improved Services (11) is less than the Estimated Actual Percentage to Increase or Improve Services (10), the LEA is required to carry over LCFF funds.

The amount of LCFF funds is calculated by subtracting the Estimated Actual Percentage to Increase or Improve Services (11) from the Estimated Actual Percentage of Increased or Improved Services (10) and then multiplying by the Estimated Actual LCFF Base Grant (9). This amount is the amount of LCFF funds that is required to be carried over to the coming year.

- 13. LCFF Carryover Percentage (12 divided by 9)
  - This percentage is the unmet portion of the Percentage to Increase or Improve Services that the LEA must carry over into the coming LCAP year. The percentage is calculated by dividing the LCFF Carryover (12) by the LCFF Funding (9).

California Department of Education January 2022